2017 ANNUAL REPORT

PPRENTICESHIP

Maryland Apprenticeship and Training Program



August 1, 2018

The Honorable Larry Hogan Governor State House 100 State Circle Annapolis, Maryland 21401

The Honorable Thomas V. Mike Miller, Jr. President Maryland Senate State House, H-107 Annapolis, Maryland 21401 The Honorable Boyd K. Rutherford Lt. Governor State House 100 State Circle Annapolis, Maryland 21401

The Honorable Michael E. Busch Speaker Maryland House of Delegates State House, H-101 Annapolis, Maryland 21401

Re: 2017 Annual Report Maryland Apprenticeship (MSAR # 11095 and 1969)

Dear Governor Hogan, Lt. Governor Rutherford, President Miller, and Speaker Busch:

Labor & Employment Article Section 11-405 of the Maryland Annotated Code requires the Maryland Apprenticeship and Training Council to annually report to the legislature on the status of apprenticeship programs for the immediately preceding calendar year. Specifically, the report must include:

- The completion and enrollment rates of each apprenticeship program registered with the state; and
- The age, race, sex or gender identity, county of residence, and program enrollment of each individual enrolled in a Registered Apprenticeship (RA) program.

The Department of Labor, Licensing and Regulation and the Maryland Apprenticeship and Training Council is excited to present the 2017 annual report on the Maryland Apprenticeship and Training Program. During this pivotal year, the Department and Council have aggressively worked to build and maintain career pathways between all Maryland jobseekers and Maryland businesses seeking workers through the use of Registered Apprenticeship.

The program's dedicated staff and stakeholders have achieved record-breaking results which will be illustrated throughout this report:

- The department has created more Registered Apprenticeship programs, and attracted more apprentices to enroll in these programs, than ever before.
- We have introduced Registered Apprenticeship to new industries and underrepresented populations across the state.
- We have achieved significant milestones for Registered Apprenticeship both in the state and the country, further cementing Maryland as a national leader.
- We have expanded capacity and developed highly innovative practices to ensure the continued growth of this critical program in the future.



Thank you for your support of the Maryland Apprenticeship and Training Program. Your leadership and support have been critical to our success.

We look forward to the continued growth of this program in the years to come.

Kelly M. Schulz

Kelly M. Schulz Secretary Department of Labor, Licensing and Regulation

William C. Jaylor

William Taylor *Chair* Maryland Apprenticeship and Training Council

2017: A YEAR OF RECORD GROWTH, INNOVATION, AND ACCOMPLISHMENT

Building on the momentum created from three years of record growth and expansion, 2017 saw: even greater growth of new and reactivated apprenticeship programs; increases in the number of participating apprentices; unprecedented expansion of unique, first-of-its kind programs; and an even greater infusion of federal funding, capped off with an exciting celebration of apprenticeships throughout Maryland.

Leading by Example: A Year of Firsts

In 2017 alone:

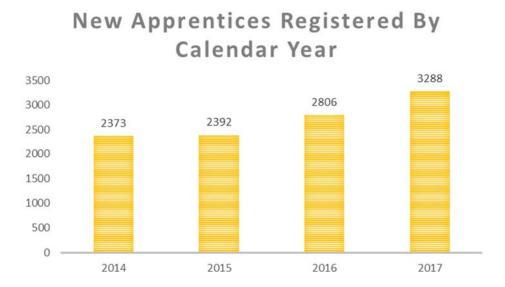
- Maryland's first information technology (IT) apprenticeship program, sponsored by TranZed Apprenticeship Services, graduated its first IT Registered Apprenticeship graduate from its year-long program.
- Maryland's first lodging apprenticeship program was created through the sponsorship of the American Hotel & Lodging Association.
- Maryland's first biopharmaceutical manufacturing apprenticeship was created by Human Genome Sciences, Inc.
- Maryland's first competency-based apprenticeship was created through the sponsorship of The Baltimore Alliance for Careers in Healthcare for the occupation of environmental care supervisor.
- Maryland's first arborist apprenticeship program was created through the sponsorship of the Tree Care Industry Association.
- Maryland's first machinist program was created through the sponsorship of the Maryland Manufacturing Extension Partnership, which will give apprentices the option to pursue this career in a manner other than the traditional 4-year time-based program. This program is also the first-of-its-kind in the nation.
- Maryland's first patient care technician program was created through the sponsorship of 1199SEIU League Training and Upgrading Fund.

In all, 15 new Registered Apprenticeship programs were created and seven were reactivated, marking a record year for the program.

Total Apprentices Registered: At the end of CY17, there were 9,532 total apprentices registered. There are 1,396 more apprentices registered at the end of CY17 than there were at the end of CY14. CY17's apprentices registered are up 17.16% from CY14's apprentices registered.



New Apprentices Registered: In CY17, there were 3,288 new apprentices registered, up 38.6% from CY14.



Participating Employers: At the end of CY17, there were 3,668 participating employers, up 8.6% from CY14.



New Programs Registered: In CY17, there were 15 new programs registered, up 114% (eight more programs) from CY14.



Reactivated Programs: In CY17, there were seven new programs reactivated.



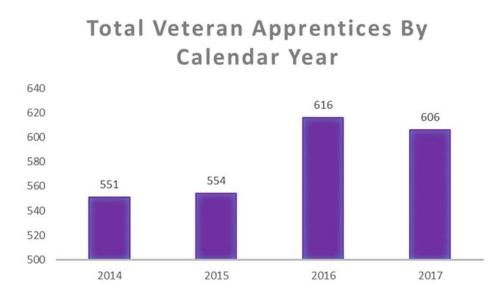
Minority Apprentices: At the end of CY17, there were 3,707 total minority apprentices, up 26.6% from CY14.



Women Apprentices: At the end of CY17, there were 341 total women apprentices, up 12.2% from CY14.



Veteran Apprentices: At the end of CY17, there were 606 total veteran apprentices, up 10% from CY14.



A Strategic Vision for Apprenticeships



Secretary Kelly Schulz of the Maryland Department of Labor, Licensing and Regulation recognized new and reactivated Registered Apprenticeship sponsors as part of National Apprenticeship Week 2017.

Governor Hogan's strategic vision for the workforce system, as outlined in the state's Combined State Plan, is to provide businesses with the skilled workforce needed to compete in the global, regional, and local economies. A bedrock strategy within that vision is the expansion of Registered Apprenticeship opportunities. The state's goal is to align Registered Apprenticeships with Maryland's workforce system to ensure that traditional and non-traditional Registered Apprenticeships expand alongside the creation of new opportunities grounded in labor market demand. Specifically, Maryland's Combined State Plan notes, "[by] aligning apprenticeships with the Workforce Innovation and Opportunity Act (WIOA) system, Maryland will ensure traditional apprenticeship opportunities that are grounded in market demand."¹

Continuing to Utilize Federal Funds to Accelerate and Expand Apprenticeships in Maryland

In 2016, the Maryland Department of Labor, Licensing and Regulation was awarded \$2.2 million from the United States Department of Labor for the ApprenticeshipUSA Accelerator Grant and the ApprenticeshipUSA Expansion Grant. The funds have proven vitally important to address the pressing workforce needs of Maryland's businesses and to grow the apprenticeship program.

In 2017, Maryland continued to use these grant funds for growth and innovation in Registered Apprenticeship. The ultimate goal is to provide Maryland's business with a sustainable

¹ The entire plan is available on the department's website at www.dllr.maryland.gov/wdplan/wdstateplan.pdf.

employment pipeline in both traditional and non-traditional industry sectors focusing on four critical elements:

ONE Expanding Apprenticeship Resources

ApprenticeshipUSA Expansion Grants were used to invest and grow pre-apprenticeship and Registered Apprenticeship opportunities within the state. Under the leadership of Secretary Schulz, key investments were directed to Maryland's apprenticeship office, which serves the needs of over 9,500 active apprentices and 3,500 participating employers in Maryland. The team works with over 230 approved registered occupations and maintains 417 programs statewide.

Investing in Apprenticeship Staff

To meet Maryland's growing apprenticeship goals, additional investments in human capital were needed. Building on 2016's success with utilizing federal grant opportunities to attract and train staff, DLLR further invested federal grant funds to expand apprenticeship resources and outreach opportunities by adding apprenticeship navigators. These professionals coordinate with and assist employers in designing and registering programs that attract apprentices. Federal resources were also leveraged to hire additional staff, including a program manager and one administrative support specialist via the Senior Community Service Employment Program (SCSEP).

TWO Increasing Outreach Opportunities

Maryland is committed to promoting youth and adult career pathways; Registered Apprenticeships are at the forefront of this initiative. The department's informative, innovative, broad-based statewide outreach campaign is allowing us to successfully grow apprenticeships in Maryland.

Director of Partnerships and Programs

In support of the governor's commitment to developing the apprenticeship program in Maryland, the Office of the Secretary dedicated an individual charged with advising the secretary on the oversight and development of the apprenticeship program throughout the state. The director of partnerships and programs position is a high-level commitment to growth, development, and innovation of apprenticeships and the establishment of both traditional and non-traditional apprenticeships in Maryland.

THREE Increasing Education Opportunities

Outreach and education are critical components to building partnerships that develop the Registered Apprenticeship program as the solution to Maryland's 21st century workforce needs. To this end, the department convened a diverse array of stakeholders (school system representatives, business leaders, students, parents, and others) in sessions (some of which are highlighted below) to discuss the many current and future benefits of Registered Apprenticeship to employees alike:

Future Electrician Days

Two sessions were convened to recruit individuals into the apprenticeship opportunities offered by Independent Electrical Contractors (IEC) Chesapeake. These events brought together multiple school systems at a sponsor's facility where participants could learn more about Registered Apprenticeships, see hands-on electrical work, and meet with participating employers who were hiring. This year, participants included school system representatives and several hundred students, teachers, and parents.

Pre-Apprenticeship Programs

Outreach work also resulted in a new Pre-Apprenticeship program to create a direct on-ramp to the IEC Chesapeake Registered Apprenticeship program for the occupation of electrician. Using leveraged resources, DLLR provided funding to support IEC Chesapeake as they created a unique pre-apprenticeship program to train 14 candidates from historically underrepresented populations. Training was provided to empower trainees to meet the entry requirements of IEC's electrical and telecommunications technician pre-apprenticeship programs.

Registered Apprenticeships Works

Hosted and funded by the Allegany College of Maryland, the apprenticeship team spoke on two occasions to numerous Western Maryland-based manufacturers on why Registered Apprenticeships work for their industries. Over 25 business representatives attended. The Department continues to work with two of these employers who have expressed interest in building Registered Apprenticeship programs within their companies.

Maryland Manufacturing Extension Partnership (MD MEP)

At the Registered Apprenticeships Works event, MD MEP stepped up to solicit guidance related to the creation of a statewide apprenticeship program to support selected manufacturing occupations and to promote apprenticeship in general. Industry support from this manufacturing event prompted MD MEP to become a sponsor, adding their first participating employer (who attended the event). The event also prompted two inactive sponsors to reactivate their Standards of Apprenticeship.

Maryland's Youth Apprenticeship Pilot Program

To increase awareness of and participation in Maryland's Youth Apprenticeship Pilot Program, the department partnered with the Maryland State Department of Education (MSDE) to hold K-12 school system events for local educators, students, parents, and area businesses. DLLR also convened an outreach event for students from Maryland Career and Technical Education (CTE) high schools with a Registered Apprenticeship sponsor.

FOUR

Advancing Innovative Practices

Under the leadership of Governor Hogan and Secretary Schulz, Maryland set aside a portion of our federal apprenticeship grants to create an employer-led Apprenticeship Innovation Fund (AIF). Similar to the Employment Advancement Right Now (EARN) program, this fund invests

in partnerships that support and enhance Registered Apprenticeship expansion strategies, particularly for vulnerable populations, youth, and dislocated workers. The \$621,000 dedicated by the department in early 2017 awarded competitive grants to implement new and promising ideas or adapt proven strategies at the systems or service delivery level to expand the reach of Registered Apprenticeship programs. This competitive grant structure has proven effective. By harnessing the innovation and best practices of a diverse array of organizations, Maryland has been able to broaden access to Registered Apprenticeship while also adding new industries and occupations.

Apprenticeship Innovation Fund Awards

Individual awards were made through use of the Apprenticeship Innovation Fund (AIF). Awardees and a short summary of their projects are provided below:

- CYBER SECURITY ASSOCIATION OF MARYLAND | Statewide promotion of apprenticeship as a vital workforce solution for the cybersecurity industry
- ALLIANCE TECHNOLOGY GROUP | Created a new apprenticeship program for an advanced occupation in cybersecurity
- TRANZED APPRENTICESHIP SERVICES | TranZed Apprenticeship Services received two awards to provide pre-apprenticeship services to over 200 apprentices.
 - 1. Expanded operations in non-traditional apprenticeships in information technology, digital media, and cyber security through outreach to new employers; recruited and attracted apprentices through engagement with local schools; and expanded the number of sites available for training.
 - 2. Provided employability sessions to pre-apprenticeship training that assisted jobseekers with interview skills and/or practical, technical skills.
- EDUCATION FOUNDATION FOR BALTIMORE COUNTY PUBLIC SCHOOLS | Created new apprenticeship program with three occupations including IT and digital and social media.
- COMMUNITY COLLEGE OF BALTIMORE COUNTY | Created CNC machinist preapprenticeship program.
- MARYLAND MANUFACTURING EXTENSION PARTNERSHIP | Developed a Registered Apprenticeship for industrial maintenance in a non-traditional manner. MD MEP served as a sponsor organization for the industry within the state to provide structure, training, content, and tracking for multiple manufacturers, providing a streamlined approach to apprenticeship training.
- FINISHING TRADES INSTITUTE (FTI) | FTI worked with Run Hope Work, a
 nonprofit organization dedicated to transforming the lives of young people in crisis. Their
 program provided these young adults with the chance to get their lives back on track by

providing opportunities for personal growth. Through running, mentorship, and hands-on training in trades like flooring and solar panel installation, participants gained the skills they needed to be active members of their community.

- VIRGINIA L. GRANT FOUNDATION | Created electrical pre-apprenticeship program for underrepresented populations.
- MID-ATLANTIC CARPENTERS' TRAINING CENTER (MACTC) | Created preapprenticeship program for women and other underrepresented populations.
- TREE CARE INDUSTRY ASSOCIATION (TCIA) | Created a non-traditional apprenticeship program to include up to 30 new Registered Apprentices the first year, with the expectation that they will register a total of 50 individuals by 2020.
- COMMUNITY COLLEGE OF BALTIMORE COUNTY | Developed related instruction for an arborist Registered Apprenticeship program.
- SERVICE EMPLOYEES INTERNATIONAL UNION 1199 TRAINING AND UPGRADING FUNDS MD/DC | Created new healthcare apprenticeship program.

Two of the grantees who utilized Apprenticeship Innovation Fund funding to establish and administer initial pre-apprenticeship training have now completed grant activities and have conducted additional pre-apprenticeship cohorts which were self-funded.

AIF Highlights

The Mid-Atlantic Carpenters' Training Center (MACTC) developed and implemented an 8-week pre-apprenticeship curriculum/training program that consists of 320 total hours of instruction. This effort focused on the training of eight women and men in non-traditional training and employment within the pile driver, welding, and concrete form occupations. Of the eight participants, seven successfully completed the training and were placed into employment as Registered Apprentices. Four of the seven to successfully complete and be placed were women. The MACTC began additional pre-apprenticeship classes for women in 2018 following the success of their Apprenticeship Innovation Fund funded class in 2017. The 2018 classes have been completely funded by the MACTC.

The Finishing Trades Institute (FTI) developed a new pre-apprenticeship program offering a 200-hour in-person training targeting youth, under-employed, unemployed, veterans, and Marylanders seeking employment in FTI's most in-demand occupations. The training started with 10 participants and eight completed the program. All eight participants that completed the program were placed into the Registered Apprenticeship program.

Cap Breaker Awards

An additional component of the state's ApprenticeshipUSA Expansion Grant in 2017 was development of a Cap Breaker award, which is additional funding from the federal government above the maximum allowed, awarded to a successful pilot program designed to expand access of underrepresented populations and increase industry demand for apprenticeships. The successful pilot chosen for this award sought to mitigate hiring challenges found within the

healthcare industry. The pilot program drew on an untapped resource, internationally trained skilled immigrants, who call Maryland home.

The Baltimore Alliance for Careers in Healthcare (BACH), the entity which served as the Registered Apprenticeship sponsor for the pilot initiative, includes Baltimore area hospitals such as Johns Hopkins Hospital. BACH obtained approval from the Maryland Apprenticeship and Training Council to employ a competency based model in May 2017.

For the Cap Breaker award, BACH registered as a sponsor and started Maryland's first competency based program, registering two occupations: environmental care supervisor (14 apprentices) and surgical technologist (five apprentices).² In addition, BACH is providing contextualized English as a Second Language, essential skills training, and individualized coaching to 29 immigrants and refugees.

In addition to bringing Johns Hopkins Hospital and University of Maryland Medical Center on board as participating employers, several other major hospitals in the Baltimore region are expected to sign on in 2018.



National Apprenticeship Week

(L to R) Labor Secretary Kelly Schulz, Wynter Sharps (Maryland's first hospitality Registered Apprentice), Chuck Chandler (Hampton Inn and Suites area general manager, OTO development), and Shelly Weir (American Hotel and Lodging Association [AHLA] senior vice president of career development) celebrate the approval of the state's first-ever lodging apprenticeship program through the sponsorship of the AHLA. At this event, AHLA and Grads of Life also announced a \$50,000 grant to two community-based organizations in Baltimore to recruit and develop opportunities for "opportunity youth."

For the third year in a row, Governor Hogan issued a proclamation in November 2017 recognizing National Apprenticeship Week in Maryland. The department sponsored a series of

² Two more occupations, Licensed Practical Nurse and Central Sterile Processing Technician, were presented to the Maryland Apprenticeship and Training Council in July 2018.

12 events throughout the week of November 13 through 17 focused on various aspects of apprenticeships. The weeklong celebration included a recognition of the role unions and nonunion sponsors have in Registered Apprenticeship, business roundtable discussions on Registered Apprenticeship, an event focused on youth apprenticeship opportunities, and an announcement of an innovative partnership for one new Registered Apprenticeship sponsor to conduct special recruitment of apprentices for individuals facing barriers to employment, as shown in the image below.

Youth Apprenticeships

A role of the Maryland Apprenticeship and Training Council is to approve and register all youth apprenticeship programs. Presently available to high school students in Frederick and Washington counties through their school system, youth apprenticeships are "earn and learn" work opportunities focused on the manufacturing, science, technology, engineering, and math (STEM) industries.

A youth apprentice participating in this program receives supervised, structured, on-the-job training from a mentor in a specific STEM-related occupation within the following industries:

- Environmental, Agriculture, and Natural Resources
- Business Management and Finance
- Construction and Development
- Health and Bio Sciences
- Information Technology
- Manufacturing, Engineering, and Technology

Youth apprenticeship program students work a minimum of 450 hours with a certified employer, while receiving related educational training through their high school. Participating students typically work during the summer after their junior year and during their senior year with a state-approved employer. They work with a mentor to learn valuable skills and earn industry credentials and high school credit. Students also receive training in employability skills, interpersonal/social skills, and general knowledge of the world of work.

In 2017, 11 new eligible employers were approved by the MATC, taking the number of eligible employers from 14 to 26. Eleven students will be completing the pilot program during the 2017/18 school year. Eleven students have been retained from the 2016/17 school year.

Also in 2017, the Youth Apprenticeship Advisory Committee initiated a survey to inform the Committee's work in implementing and promoting high school youth apprenticeship programs in the State. The survey, which was conducted in partnership with the Maryland State Department of Education, requested information from local Career and Technology Education (CTE) directors. All but four localities participated in the survey.

The department has released three annual reports on youth apprenticeship. All are available on the department's website³. The 2018 annual report will be submitted to the Maryland General Assembly in December.

³ <u>http://www.dllr.state.md.us/employment/appr/youthappr.shtml</u>

APPRENTICESHIP DATA BY SPONSOR

Considerations

Registered Apprenticeship is the premier workforce training program. The structure of Registered Apprenticeship is flexible and innovative, allowing for businesses to create a structured training model to connect highly skilled workers to the employer. Apprentices benefit from on-the-job training, which allows them to earn an income while they learn the skills needed for the job. Upon completion of the program, the apprentice is awarded a nationally recognized credential.

The charts below represent each Registered Apprenticeship sponsor who was listed as "active" in calendar year 2017. Each Registered Apprenticeship sponsor has their own customized Standards of Apprenticeship. The time required to complete a program can range from as little as one year to as long as six years. As such, there is no basis of comparison to create a completion rate between apprenticeship programs. Therefore, the information on the number of "apprentices completed" in each program during 2017 is included in the chart.

"Active apprentices" refers to any apprentice actively participating in an apprenticeship program during 2017. For this classification, an apprentice is considered if their date started was on or before 2017-12-31 and either 1) the apprentice is active or 2) the apprentice completed on or after 2017-01-01 or 3) the apprentice canceled and ended/became inactive on or after 2017-01-01, or 4) the apprentice transferred and ended/became inactive on or after 2017-01-01.

"New apprentice" refers to any apprentice registered with a date of registration between January 1, 2017, and December 31, 2017.

"Completed apprentice" refers to apprentices who finished their Registered Apprenticeship program during 2017, as reported to DLLR by the Registered Apprenticeship sponsor.

"Cancelled apprentice" refers to apprentices who ended their Registered Apprenticeship program during 2017, as reported to DLLR by the Registered Apprenticeship sponsor.

Advanced Vision Systems, Inc.

Apprentices Active – 1
New Apprentices Enrolled in 2017 – 0
Apprentices Completed in 2017 – 0
Apprentices Cancelled – 0
Male – 1
Female – 0
Age 18-27 – 0
Age 28-37 – 1
Age 38-47 – 0
Age 48-57 – 0
Age 58-67 – 0
Age Undeclared – 0
White (not Hispanic) – 1
Black (not Hispanic) – 0
Hispanic – 0
American Indian or Alaskan – 0
Asian/Pacific Islander – 0
Race Other -0
Race Undeclared – 0

Unknown County	0	
Out of State		
	0	
Worcester County	0	
Wicomico County	0	
Washington County	0	
Talbot County	0	
StMarys County	0	
Somerset County	0	
Queen Annes County	0	
Prince Georges County	0	
Montgomery County	0	
Kent County	0	
Howard County	0	
Harford County	0	
Garrett County	0	
Frederick County	0	
Dorchester County	0	
Charles County		1
Cecil County	0	
Carroll County	0	
Caroline County	0	
Calvert County	0	
Baltimore County	0	
Baltimore City	0	
Anne Arundel County	0	
Allegany County	0	

American Life Safety Fire Protection

Apprentices Active – 2
New Apprentices Enrolled in 2017 – 1
Apprentices Completed in 2017 – 0
Apprentices Cancelled – 0
Male – 2
Female – 0
Age 18-27 – 2
Age 28-37 – 0
Age 38-47 – 0
Age 48-57 – 0
Age 58-67 – 0
Age Undeclared – 0
White (not Hispanic) – 2
Black (not Hispanic) – 0
Hispanic – 0
American Indian or Alaskan – 0
Asian/Pacific Islander – 0
Race Other -0
Race Undeclared – 0

Unknown County	0	
Out of State		2
Worcester County	0	
Wicomico County	0	
Washington County	0	
Talbot County	0	
StMarys County	0	
Somerset County	0	
Queen Annes County	0	
rince Georges County	0	
Montgomery County	0	
Kent County	0	
Howard County	0	
Harford County	0	
Garrett County	0	
Frederick County	0	
Dorchester County	0	
Charles County	0	
Cecil County	0	
Carroll County	0	
Caroline County	0	
Calvert County	0	
Baltimore County	0	
Baltimore City	0	
Anne Arundel County	0	
Allegany County	0	

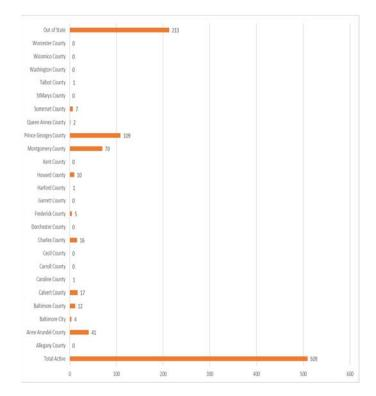
Amick Farms, LLC

Apprentices Active – 1		1.
New Apprentices Enrolled in $2017 - 0$	Unknown County Out of State	
Apprentices Completed in $2017 - 0$	Worcester County	0
Apprentices Cancelled -0	Wicomico County	0
Male – 1	Washington County	0
Female – 0	Talbot County	0
Age 18-27 – 0	StMarys County	0
Age 28-37 – 1	Somerset County	0
Age 38-47 – 0	Queen Annes County	0
Age 48-57 – 0	Prince Georges County	0
Age $58-67 = 0$	Montgomery County	0
6	Kent County	0
Age Undeclared – 0	Howard County	0
White (not Hispanic) – 1	Harford County	0
Black (not Hispanic) – 0	Garrett County	0
Hispanic – 0	Frederick County	0
American Indian or Alaskan – 0	Dorchester County	0
Asian/Pacific Islander – 0	Charles County	0
Race Other -0	Cecil County	0
	Carroll County	0
Race Undeclared – 0	Caroline County	0
	Calvert County	0
	Baltimore County	0
	Baltimore City	0
	Anne Arundel County	0

Allegany County 0

Associated Builders and Contractors (Metro DC Chapter)

Apprentices Active – 509
New Apprentices Enrolled in 2017 – 98
Apprentices Completed in 2017 – 14
Apprentices Cancelled – 22
Male – 498
Female – 11
Age 18-27 – 159
Age 28-37 – 195
Age 38-47 – 105
Age 48-57 – 45
Age 58-67 – 4
Age Undeclared – 0
White (not Hispanic) – 114
Black (not Hispanic) – 177
Hispanic – 206
American Indian or Alaskan – 1
Asian/Pacific Islander – 5
Race Other – 6
Race Undeclared – 0



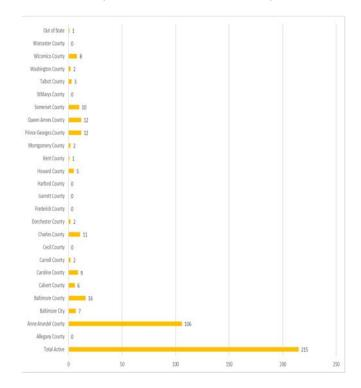
Associated Builders and Contractors (Cumberland Valley Chapter)

Apprentices Active - 125 New Apprentices Enrolled in 2017 – 40 Apprentices Completed in 2017 - 13 Apprentices Cancelled – 31 Male - 122 Female – 3 Age 18-27 - 88 Age 28-37 - 27 Age 38-47 – 8 Age 48-57 - 2 Age 58-67 – 0 Age Undeclared - 0 White (not Hispanic) – 112 Black (not Hispanic) -9Hispanic -3American Indian or Alaskan - 0 Asian/Pacific Islander - 0 Race Other - 1 Race Undeclared -0

Out of State		54			
Worcester County	0				
Wicomico County	0				
Washington County		53			
Talbot County	0				
StMarys County	0				
Somerset County	0				
Queen Annes County	0				
ince Georges County	0				
Montgomery County	11				
Kent County	0				
Howard County	1				
Harford County	0				
Garrett County	0				
Frederick County	15				
Dorchester County	0				
Charles County	0				
Cecil County	0				
Carroll County	11				
Caroline County	0				
Calvert County	0				
Baltimore County	0				
Baltimore City	0				
Anne Arundel County	0				
Allegany County	0				
Total Active		_	_	_	1
				100	120

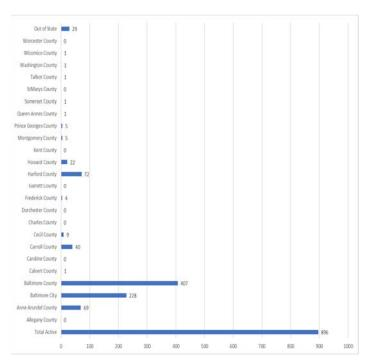
Associated Builders and Contractors (Chesapeake Shores Chapter)

Apprentices Active - 215 New Apprentices Enrolled in 2017 - 64 Apprentices Completed in 2017 – 22 Apprentices Cancelled – 46 Male - 210Female -0Age 18-27 - 117 Age 28-37 - 72 Age 38-47 - 18 Age 48-57 - 6 Age 58-67 – 2 Age Undeclared -0White (not Hispanic) – 158 Black (not Hispanic) – 34 Hispanic - 14 American Indian or Alaskan - 1 Asian/Pacific Islander – 6 Race Other -2Race Undeclared -0



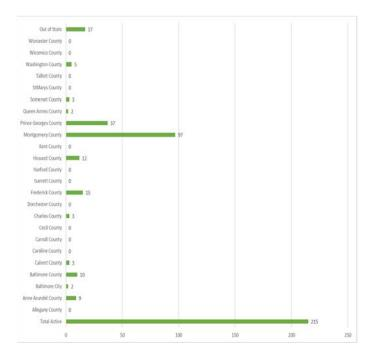
Associated Builders and Contractors (Baltimore Metro Chapter)

Apprentices Active - 896 New Apprentices Enrolled in 2017 – 247 Apprentices Completed in 2017 - 65 Apprentices Cancelled – 175 Male - 886 Female - 10 Age 18-27 - 427 Age 28-37 - 348 Age 38-47 - 87 Age 48-57 - 29 Age 58-67 – 5 Age Undeclared -0White (not Hispanic) - 558 Black (not Hispanic) - 260 Hispanic - 44 American Indian or Alaskan - 8 Asian/Pacific Islander – 18 Race Other – 8 Race Undeclared - 0



Association of Air Conditioning Professionals

Apprentices Active - 215 New Apprentices Enrolled in 2017 - 64 Apprentices Completed in 2017 – 24 Apprentices Cancelled – 43 Male - 214 Female - 1 Age 18-27 - 99 Age 28-37 - 80 Age 38-47 - 27 Age 48-57 – 8 Age 58-67 - 1 Age Undeclared - 0 White (not Hispanic) - 96 Black (not Hispanic) - 29 Hispanic - 77 American Indian or Alaskan – 1 Asian/Pacific Islander - 9 Race Other - 3 Race Undeclared - 0

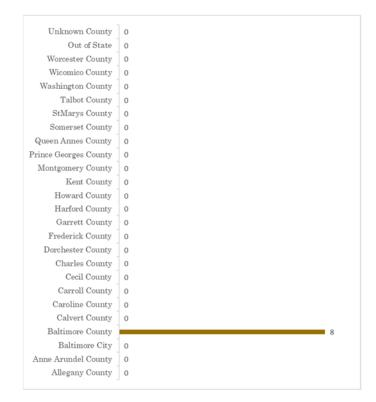


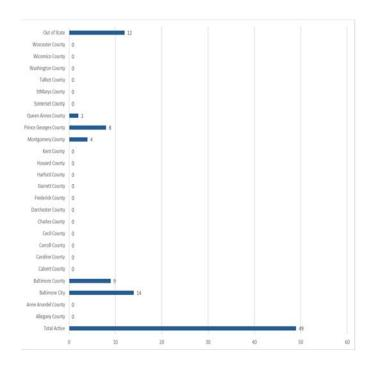
Baltimore Alliance for Careers in Healthcare

Apprentices Active – 8
New Apprentices Enrolled in 2017 – 8
Apprentices Completed in 2017 – 0
Apprentices Cancelled – 0
Male – 1
Female – 7
Age 18-27 – 2
Age 28-37 – 3
Age 38-47 – 1
Age 48-57 – 2
Age 58-67 – 0
Age Undeclared – 0
White (not Hispanic) – 1
Black (not Hispanic) – 4
Hispanic – 1
American Indian or Alaskan – 0
Asian/Pacific Islander – 2
Race Other -0
Race Undeclared – 0

Baltimore Area Roofers JAC

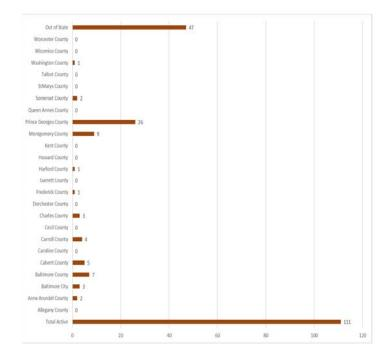
Apprentices Active – 49
New Apprentices Enrolled in 2017 – 12
Apprentices Completed in 2017 – 3
Apprentices Cancelled – 3
Male – 48
Female – 1
Age 18-27 – 11
Age 28-37 – 20
Age 38-47 – 13
Age 48-57 – 5
Age 58-67 – 0
Age Undeclared – 0
White (not Hispanic) – 7
Black (not Hispanic) – 32
Hispanic – 10
American Indian or Alaskan – 0
Asian/Pacific Islander – 0
Race Other -0
Race Undeclared – 0





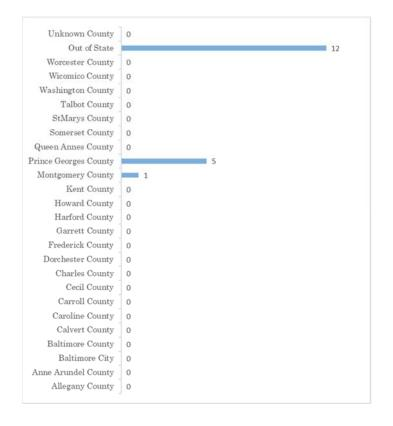
Baltimore Bricklayers JATC for the Masonry Industry

Apprentices Active - 111 New Apprentices Enrolled in 2017 – 29 Apprentices Completed in 2017 - 11 Apprentices Cancelled – 24 Male - 110 Female - 1 Age 18-27 - 49 Age 28-37 - 32 Age 38-47 - 27 Age 48-57 – 2 Age 58-67 - 1 Age Undeclared -0White (not Hispanic) - 20 Black (not Hispanic) – 16 Hispanic - 75 American Indian or Alaskan - 0 Asian/Pacific Islander -0Race Other -0Race Undeclared - 0



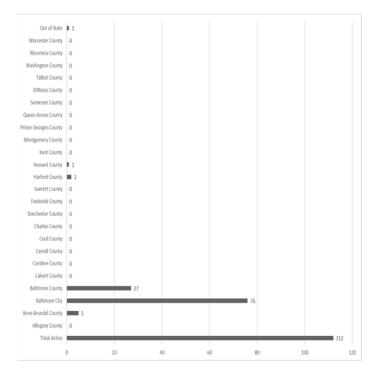
Baltimore Cement Masons JAC

Apprentices Active - 18 New Apprentices Enrolled in 2017 - 0Apprentices Completed in 2017 - 0Apprentices Cancelled - 0 Male - 16 Female – 2 Age 18-27 - 9 Age 28-37 - 3 Age 38-47 - 6 Age 48-57 - 0 Age 58-67 – 0 Age Undeclared – 0 White (not Hispanic) -3Black (not Hispanic) - 11 Hispanic -4American Indian or Alaskan - 0 Asian/Pacific Islander - 0 Race Other -0Race Undeclared - 0



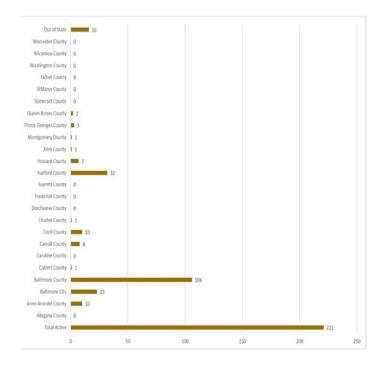
Baltimore City Joint Apprenticeship, AFSCME Local No. 44

Apprentices Active - 112 New Apprentices Enrolled in 2017 - 30 Apprentices Completed in 2017 - 0Apprentices Cancelled – 3 Male - 100 Female - 12 Age 18-27 - 19 Age 28-37 - 25 Age 38-47 – 34 Age 48-57 - 21 Age 58-67 - 11 Age Undeclared -0White (not Hispanic) - 15 Black (not Hispanic) - 93 Hispanic – 2 American Indian or Alaskan - 0 Asian/Pacific Islander – 0 Race Other -2Race Undeclared – 0



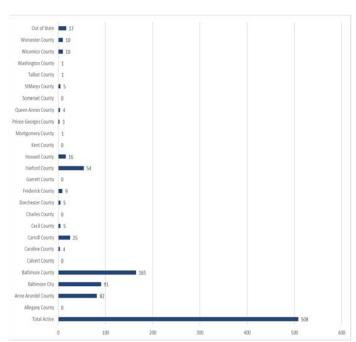
Baltimore County Police Department

Apprentices Active - 221 New Apprentices Enrolled in 2017 - 96 Apprentices Completed in 2017 - 1Apprentices Cancelled – 119 Male - 171 Female – 50 Age 18-27 – 82 Age 28-37 – 78 Age 38-47 - 49 Age 48-57 - 9 Age 58-67 – 2 Age Undeclared -0White (not Hispanic) - 135 Black (not Hispanic) – 66 Hispanic – 7 American Indian or Alaskan - 0 Asian/Pacific Islander - 11 Race Other -2Race Undeclared - 0



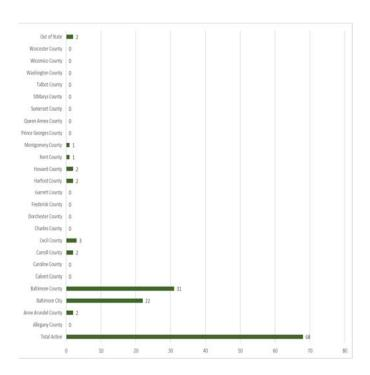
Baltimore Electricians JATC Local Union No. 24

Apprentices Active - 508 New Apprentices Enrolled in 2017 – 125 Apprentices Completed in 2017 - 52 Apprentices Cancelled - 75 Male - 499 Female - 9 Age 18-27 – 278 Age 28-37 - 187 Age 38-47 - 39 Age 48-57 – 4 Age 58-67 – 0 Age Undeclared – 0 White (not Hispanic) - 383 Black (not Hispanic) - 106 Hispanic - 11 American Indian or Alaskan - 0 Asian/Pacific Islander - 5 Race Other – 3 Race Undeclared – 0



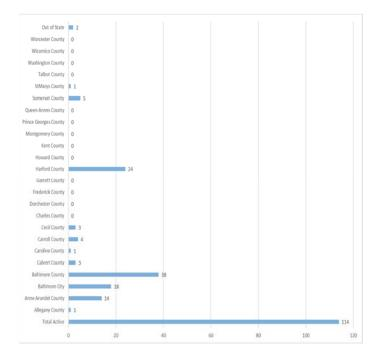
Baltimore Ironworkers JAC

Apprentices Active - 68 New Apprentices Enrolled in 2017 – 4 Apprentices Completed in 2017 – 12 Apprentices Cancelled – 37 Male – 68 Female – 0 Age 18-27 - 28 Age 28-37 – 29 Age 38-47 – 8 Age 48-57 – 2 Age 58-67 – 1 Age Undeclared -0White (not Hispanic) - 42 Black (not Hispanic) - 21 Hispanic – 2 American Indian or Alaskan - 2 Asian/Pacific Islander - 1 Race Other -0Race Undeclared -0



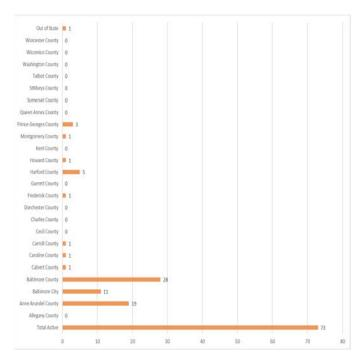
Baltimore Operating Engineers JATC

Apprentices Active – 114
New Apprentices Enrolled in 2017 – 42
Apprentices Completed in 2017 – 19
Apprentices Cancelled – 14
Male – 109
Female – 5
Age 18-27 – 76
Age 28-37 – 26
Age 38-47 – 8
Age 48-57 – 4
Age 58-67 – 0
Age Undeclared – 0
White (not Hispanic) – 90
Black (not Hispanic) – 17
Hispanic – 2
American Indian or Alaskan – 0
Asian/Pacific Islander – 1
Race Other – 4
Race Undeclared – 0



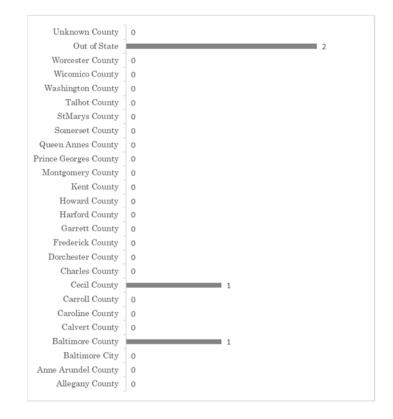
Baltimore Sheet Metal Workers JATC, Local Union No. 100

Apprentices Active – 73
New Apprentices Enrolled in 2017 – 20
Apprentices Completed in 2017 – 9
Apprentices Cancelled – 18
Male – 72
Female – 1
Age 18-27 – 41
Age 28-37 – 27
Age 38-47 – 3
Age 48-57 – 2
Age 58-67 – 0
Age Undeclared – 0
White (not Hispanic) – 52
Black (not Hispanic) – 18
Hispanic – 2
American Indian or Alaskan – 0
Asian/Pacific Islander – 0
Race Other – 1
Race Undeclared – 0



Bauguess Electrical Services, Inc.

Apprentices Active – 4
New Apprentices Enrolled in 2017 – 4
Apprentices Completed in 2017 – 0
Apprentices Cancelled – 0
Male – 4
Female – 0
Age 18-27 – 2
Age 28-37 – 1
Age 38-47 – 1
Age 48-57 – 0
Age 58-67 – 0
Age Undeclared – 0
White (not Hispanic) – 4
Black (not Hispanic) – 0
Hispanic – 0
American Indian or Alaskan – 0
Asian/Pacific Islander – 0
Race Other -0
Race Undeclared – 0



Bausum & Duckett Electric, LLC

Apprentices Active - 2 New Apprentices Enrolled in 2017 - 1 Apprentices Completed in 2017 - 1 Apprentices Cancelled – 1 Male - 2Female – 0 Age 18-27 – 1 Age 28-37 - 1 Age 38-47 – 0 Age 48-57 - 0 Age 58-67 – 0 Age Undeclared - 0 White (not Hispanic) -1Black (not Hispanic) -1Hispanic - 0American Indian or Alaskan - 0 Asian/Pacific Islander – 0 Race Other -0Race Undeclared -0

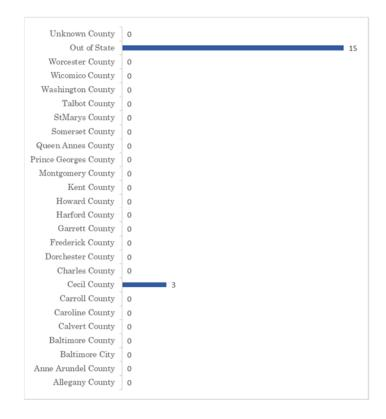
Out of State	0				
Worcester County	0				
Wicomico County				2	
Washington County	0				
Talbot County	0				
StMarys County	0				
Somerset County	0				
Queen Annes County	0				
Prince Georges County	0				
Montgomery County	0				
Kent County	0				
Howard County	0				
Harford County	0				
Garrett County	0				
Frederick County	0				
Dorchester County	0				
Charles County	0				
Cecil County	0				
Carroll County	0				
Caroline County	0				
Calvert County	0				
Baltimore County	0				
Baltimore City	0				
Anne Arundel County	0				
Allegany County	0				
Total Active				2	
	0 0.5	1	1.5	2	2.5

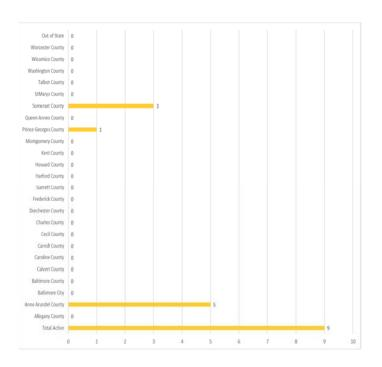
Bear Industries, Inc.

Apprentices Active – 18
New Apprentices Enrolled in 2017 – 8
Apprentices Completed in 2017 – 0
Apprentices Cancelled – 0
Male – 18
Female – 0
Age 18-27 – 7
Age 28-37 – 10
Age 38-47 – 0
Age 48-57 – 1
Age 58-67 – 0
Age Undeclared – 0
White (not Hispanic) – 16
Black (not Hispanic) – 2
Hispanic – 0
American Indian or Alaskan – 0
Asian/Pacific Islander – 0
Race Other -0
Race Undeclared – 0



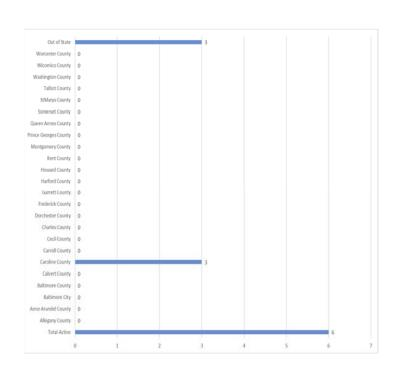
Apprentices Active – 9
New Apprentices Enrolled in 2017 – 1
Apprentices Completed in 2017 – 1
Apprentices Cancelled – 2
Male – 9
Female – 0
Age 18-27 – 6
Age 28-37 – 2
Age 38-47 – 1
Age 48-57 – 0
Age 58-67 – 0
Age Undeclared – 0
White (not Hispanic) – 8
Black (not Hispanic) – 0
Hispanic – 0
American Indian or Alaskan – 0
Asian/Pacific Islander – 0
Race Other – 1
Race Undeclared – 0





Bilbrough's Electric, Inc.

Apprentices Active - 6 New Apprentices Enrolled in 2017 – 1 Apprentices Completed in 2017 - 3 Apprentices Cancelled – 2 Male – 6 Female-0Age 18-27 – 2 Age 28-37 – 3 Age 38-47 - 1 Age 48-57 - 0 Age 58-67 – 0 Age Undeclared -0White (not Hispanic) -5Black (not Hispanic) – 1 Hispanic - 0American Indian or Alaskan – 0 Asian/Pacific Islander – 0 Race Other -0Race Undeclared - 0



Blue Claw Electric, LLC

Apprentices Active – 1
New Apprentices Enrolled in $2017 - 0$
Apprentices Completed in 2017 – 0
Apprentices Cancelled – 0
Male – 1
Female – 0
Age 18-27 – 1
Age 28-37 – 0
Age 38-47 – 0
Age 48-57 – 0
Age 58-67 – 0
Age Undeclared – 0
White (not Hispanic) – 1
Black (not Hispanic) – 0
Hispanic – 0
American Indian or Alaskan – 0
Asian/Pacific Islander – 0
Race Other -0
Race Undeclared – 0

Unknown County	0
Out of State	0
Worcester County	0
Wicomico County	0
Washington County	0
Talbot County	0
StMarys County	0
Somerset County	0
Queen Annes County	0
rince Georges County	0
Montgomery County	0
Kent County	0
Howard County	0
Harford County	0
Garrett County	0
Frederick County	0
Dorchester County	0
Charles County	0
Cecil County	
Carroll County	0
Caroline County	0
Calvert County	0
Baltimore County	0
Baltimore City	0
Anne Arundel County	0
Allegany County	0

B&R Grinding Company

Unknown County	0
Out of State	0
Worcester County	0
Wicomico County	0
Washington County	0
Talbot County	0
StMarys County	0
Somerset County	0
Queen Annes County	0
Prince Georges County	0
Montgomery County	0
Kent County	0
Howard County	0
Harford County	0 1
Harford County Garrett County	0 1
Harford County Garrett County Frederick County	1
Harford County Garrett County Frederick County Dorchester County	1
Harford County Garrett County Frederick County Dorchester County Charles County	1 0 0
Harford County Garrett County Frederick County Dorchester County	1 0 0 0
Harford County Garrett County Frederick County Dorchester County Charles County	1 0 0 0 0
Harford County Garrett County Frederick County Dorchester County Charles County Cecil County Carroll County Carroll County	1 0 0 0 0 0
Harford County Garrett County Frederick County Dorchester County Charles County Cecil County Carroll County Caroline County Calvert County	1 0 0 0 0 0 0
Harford County Garrett County Frederick County Dorchester County Charles County Cecil County Carroll County Carroll County	1 0 0 0 0 0 0 0
	Out of State Worcester County Wicomico County Washington County Talbot County StMarys County Somerset County Queen Annes County Prince Georges County Montgomery County Kent County

Bricklayers and Allied Craftworkers, District Council of West Virginia

Anne Arundel County 0 Allegany County 0

Apprentices Active – 20
New Apprentices Enrolled in 2017 – 0
Apprentices Completed in 2017 – 0
Apprentices Cancelled – 0
Male – 19
Female – 1
Age 18-27 – 11
Age 28-37 – 7
Age 38-47 – 2
Age 48-57 – 0
Age 58-67 – 0
Age Undeclared – 0
White (not Hispanic) – 20
Black (not Hispanic) – 0
Hispanic – 0
American Indian or Alaskan – 0
Asian/Pacific Islander – 0
Race Other -0
Race Undeclared – 0

Unknown County		1
Out of State		
Worcester County	0	
Wicomico County	0	
Washington County	0	
Talbot County	0	
StMarys County	0	
Somerset County	0	
Queen Annes County	0	
Prince Georges County	0	
Montgomery County	0	
Kent County	0	
Howard County	0	
Harford County	0	
Garrett County		
Frederick County	0	
Dorchester County	0	
Charles County	0	
Cecil County	0	
Carroll County	0	
Caroline County	0	
Calvert County	0	
Baltimore County	0	
Baltimore City	0	
Anne Arundel County	0	
Allegany County		

British American Auto Care

Apprentices Active – 1
New Apprentices Enrolled in 2017 – 1
Apprentices Completed in 2017 – 0
Apprentices Cancelled – 1
Male – 1
Female – 0
Age 18-27 – 0
Age 28-37 – 1
Age 38-47 – 0
Age 48-57 – 0
Age 58-67 – 0
Age Undeclared – 0
White (not Hispanic) -0
Black (not Hispanic) – 1
Hispanic – 0
American Indian or Alaskan – 0
Asian/Pacific Islander – 0
Race Other – 0
Race Undeclared – 0

CAP Electric, Inc.

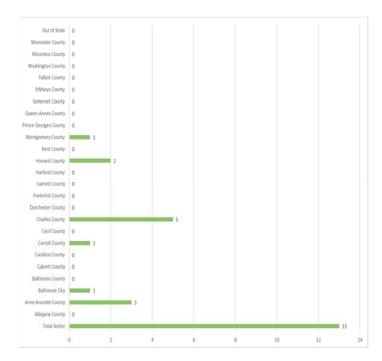
Apprentices Active – 3
New Apprentices Enrolled in 2017 – 2
Apprentices Completed in 2017 – 0
Apprentices Cancelled – 0
Male – 3
Female – 0
Age 18-27 – 1
Age 28-37 – 1
Age 38-47 – 1
Age 48-57 – 0
Age 58-67 – 0
Age Undeclared – 0
White (not Hispanic) – 3
Black (not Hispanic) – 0
American Indian or Alaskan – 0
Asian/Pacific Islander – 0
Race Other -0
Race Undeclared – 0

Unknown County	0
Out of State	0
Worcester County	0
Wicomico County	0
Washington County	0
Talbot County	0
StMarys County	0
Somerset County	0
Queen Annes County	0
Prince Georges County	0
Montgomery County	0
Kent County	0
Howard County	
Harford County	0
Garrett County	0
Frederick County	0
Dorchester County	0
Charles County	0
Cecil County	0
Carroll County	0
Caroline County	0
Calvert County	0
Baltimore County	0
Baltimore City	0
Anne Arundel County	0
Allegany County	0

Unknown County	0	
Out of State	0	
Worcester County	0	
Wicomico County	0	
Washington County	0	
Talbot County	0	
StMarys County	0	
Somerset County	0	
Queen Annes County	0	
rince Georges County	0	
Montgomery County	0	
Kent County	0	
Howard County	0	
Harford County	0	
Garrett County	0	
Frederick County	0	
Dorchester County	0	
Charles County	0	
Cecil County		3
Carroll County	0	
Caroline County	0	
Calvert County	0	
Baltimore County	0	
Baltimore City	0	
Anne Arundel County	0	
Allegany County	0	

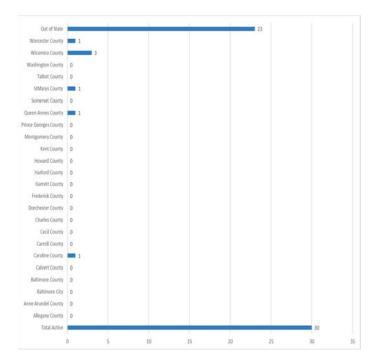
Capitol Sprinkler Contracting, Inc.

Apprentices Active – 13
New Apprentices Enrolled in 2017 – 3
Apprentices Completed in 2017 – 0
Apprentices Cancelled – 1
Male – 13
Female – 0
Age 18-27 – 3
Age 28-37 – 10
Age 38-47 – 0
Age 48-57 – 0
Age 58-67 – 0
Age Undeclared – 0
White (not Hispanic) –10
Black (not Hispanic) – 2
Hispanic – 0
American Indian or Alaskan – 1
Asian/Pacific Islander – 0
Race Other -0
Race Undeclared – 0



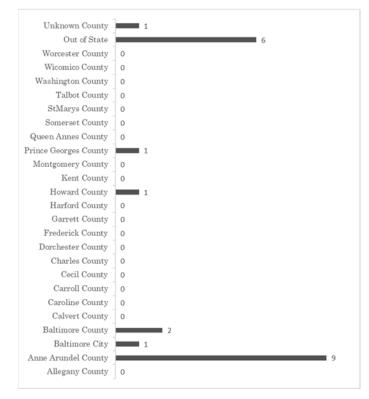
Carpenters JAC of Philadelphia and Vicinity

Apprentices Active - 30 New Apprentices Enrolled in 2017 - 2 Apprentices Completed in 2017 - 3 Apprentices Cancelled – 0 Male - 30 Female – 0 Age 18-27 – 15 Age 28-37 - 13 Age 38-47 – 0 Age 48-57 - 2 Age 58-67 – 0 Age Undeclared – 0 White (not Hispanic) - 25 Black (not Hispanic) – 3 Hispanic – 2 American Indian or Alaskan - 0 Asian/Pacific Islander - 0 Race Other – 0 Race Undeclared – 0



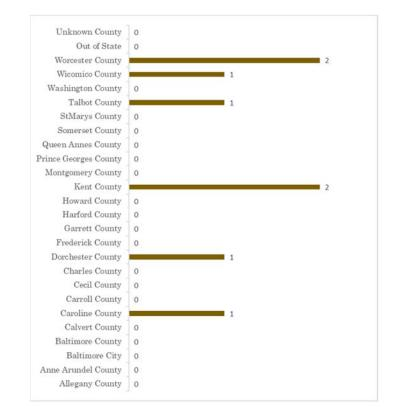
Chesapeake Sprinkler Company

New Apprentices Enrolled in $2017 - 0$ Apprentices Completed in $2017 - 0$ Apprentices Cancelled $- 0$
•••
Apprentices Cancelled -0
Male – 21
Female – 0
Age 18-27 – 2
Age 28-37 – 16
Age 38-47 – 3
Age 48-57 – 0
Age 58-67 – 0
Age Undeclared – 0
White (not Hispanic) – 14
Black (not Hispanic) – 2
Hispanic – 5
American Indian or Alaskan – 0
Asian/Pacific Islander – 0
Race Other -0
Race Undeclared – 0



Choptank Electric Cooperative, Inc.

Apprentices Active – 8 New Apprentices Enrolled in 2017 - 3 Apprentices Completed in 2017 – 0 Apprentices Cancelled – 0 Male - 8 Female – 0 Age 18-27 - 6 Age 28-37 – 2 Age 38-47 – 0 Age 48-57 - 0 Age 58-67 – 0 Age Undeclared - 0 White (not Hispanic) -8Black (not Hispanic) -0Hispanic - 0American Indian or Alaskan - 0 Asian/Pacific Islander - 0 Race Other -0Race Undeclared -0

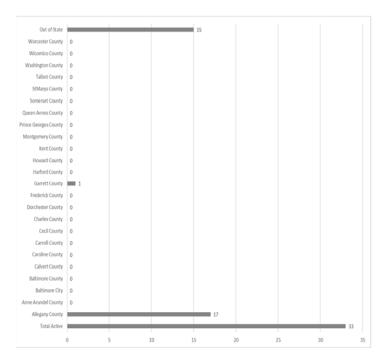


Colt Insulation, Inc.

Apprentices Active – 3	Out of State	0							
New Apprentices Enrolled in 2017 – 0	Worcester County	0							
Apprentices Completed in $2017 - 0$	Wicomico County	0							
Apprentices Cancelled – 1	Washington County								
Male – 2	Talbot County StMarys County								
	Somerset County								
Female – 1	Queen Annes County								
Age 18-27 – 1	Prince Georges County								
Age 28-37 – 1	Montgomery County	0							
Age 38-47 – 0	Kent County	0							
Age 48-57 – 1	Howard County								
	Harford County								
Age 58-67 – 0	Garrett County	0							
Age Undeclared – 0	Frederick County								
White (not Hispanic) – 1	Dorchester County Charles County	1							
Black (not Hispanic) -0	Cecil County								
Hispanic – 2	Carroll County	0							
1	Caroline County	0							
American Indian or Alaskan – 0	Calvert County	0							
Asian/Pacific Islander – 0	Baltimore County		_		_	_		3	
Race Other -0	Baltimore City	0							
Race Undeclared -0	Anne Arundel County	0							
Race Ondeclared = 0	Allegany County	0							
	Total Active					-	-	3	
		0	0.5	1	1.5	2	2.5	3	3.5

Cumberland Plumbers and Steamfitters, Local No. 489 JATC

Apprentices Active – 33 New Apprentices Enrolled in 2017 – 6 Apprentices Completed in 2017 - 0Apprentices Cancelled – 3 Male -32Female - 1 Age 18-27 – 15 Age 28-37 - 18 Age 38-47 – 0 Age 48-57 – 0 Age 58-67 – 0 Age Undeclared -0White (not Hispanic) – 32 Black (not Hispanic) – 1 Hispanic - 0American Indian or Alaskan - 0 Asian/Pacific Islander – 0 Race Other -0Race Undeclared - 0



Danneman's Auto Service, Inc.

	Apprentices Active – 2
	New Apprentices Enrolled in $2017 - 0$
	Apprentices Completed in 2017 - 0
	Apprentices Cancelled – 2
	Male – 2
	Female – 0
-	Age 18-27 – 0
	Age 28-37 – 2
	Age 38-47 – 0
	Age 48-57 – 0
	Age 58-67 – 0
_	Age Undeclared – 0
	White (not Hispanic) – 1
	Black (not Hispanic) – 0
	Hispanic – 1
	American Indian or Alaskan – 0
	Asian/Pacific Islander – 0
	Race Other -0
	Race Undeclared – 0

Dedicated Circuits, LLC

Apprentices Active – 1					
New Apprentices Enrolled in 2017 – 0					
Apprentices Completed in 2017 – 0					
Apprentices Cancelled – 0					
Male – 1					
Female – 0					
Age 18-27 – 0					
Age 28-37 – 1					
Age 38-47 – 0					
Age 48-57 – 0					
Age 58-67 – 0					
Age Undeclared – 0					
White (not Hispanic) – 1					
Black (not Hispanic) – 0					
Hispanic – 0					
American Indian or Alaskan – 0					
Asian/Pacific Islander – 0					
Race Other -0					
Race Undeclared – 0					

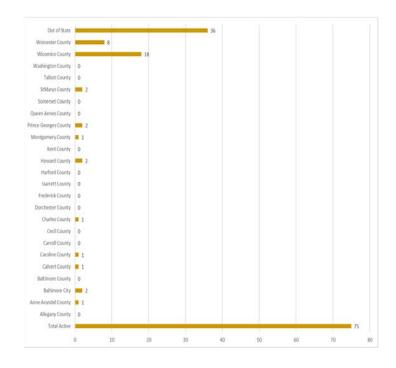
Unknown County	0	
Out of State	0	
Worcester County	0	
Wicomico County	0	
Washington County	0	
Talbot County	0	
StMarys County	0	
Somerset County	0	
Queen Annes County	0	
Prince Georges County		1
Montgomery County	0	
Kent County	0	
Howard County	0	
Harford County	0	
Garrett County	0	
Frederick County	0	
Dorchester County	0	
Charles County	0	
Cecil County	0	
Carroll County		1
Caroline County	0	
Calvert County	0	
Baltimore County	0	
Baltimore City	0	
Anne Arundel County	0	
Allegany County	0	

Delaware Elevator, Inc.

Apprentices Active – 75 New Apprentices Enrolled in 2017 – 13 Apprentices Completed in 2017 – 8 Apprentices Cancelled – 16 Male - 74Female - 1 Age 18-27 - 41 Age 28-37 - 25 Age 38-47 – 6 Age 48-57 - 3 Age 58-67 – 0 Age Undeclared -0White (not Hispanic) - 59 Black (not Hispanic) - 10 Hispanic – 3 American Indian or Alaskan - 1 Asian/Pacific Islander - 0 Race Other -2Race Undeclared – 0

Delmarva Oil, Inc.

Apprentices Active - 1 New Apprentices Enrolled in 2017 – 0 Apprentices Completed in 2017 – 0 Apprentices Cancelled – 0 Male - 1 Female – 0 Age 18-27 - 0 Age 28-37 - 0 Age 38-47 - 1 Age 48-57 - 0 Age 58-67 – 0 Age Undeclared -0White (not Hispanic) -1Black (not Hispanic) -0Hispanic - 0American Indian or Alaskan - 0 Asian/Pacific Islander - 0 Race Other -0Race Undeclared -0





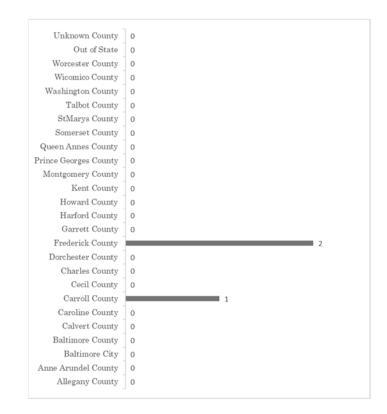
Delmarva Power

Apprentices Active – 4
New Apprentices Enrolled in $2017 - 0$
Apprentices Completed in $2017 - 0$
Apprentices Cancelled – 0
Male – 4
Female – 0
Age 18-27 – 0
Age 28-37 – 4
Age 38-47 – 0
Age 48-57 – 0
Age 58-67 – 0
Age Undeclared – 0
White (not Hispanic) – 4
Black (not Hispanic) – 0
Hispanic – 0
American Indian or Alaskan – 0
Asian/Pacific Islander – 0
Race Other -0
Race Undeclared – 0

Dynamic Automotive

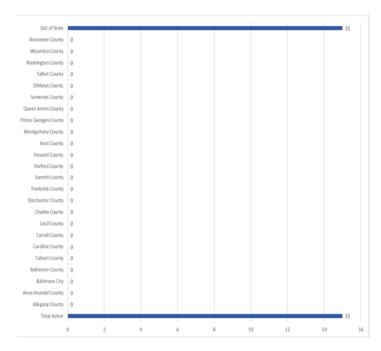
Apprentices Active – 3
New Apprentices Enrolled in 2017 – 3
Apprentices Completed in 2017 – 0
Apprentices Cancelled – 0
Male – 3
Female – 0
Age 18-27 – 3
Age 28-37 – 0
Age 38-47 – 0
Age 48-57 – 0
Age 58-67 – 0
Age Undeclared- 0
White (not Hispanic) – 2
Black (not Hispanic) – 0
Hispanic – 0
American Indian or Alaskan – 0
Asian/Pacific Islander – 1
Race Other -0
Race Undeclared – 0

Unknown County	0	
Out of State		4
Worcester County	0	
Wicomico County	0	
Washington County	0	
Talbot County	0	
StMarys County	0	
Somerset County	0	
Queen Annes County	0	
Prince Georges County	0	
Montgomery County	0	
Kent County	0	
Howard County	0	
Harford County	0	
Garrett County	0	
Frederick County	0	
Dorchester County	0	
Charles County	0	
Cecil County	0	
Carroll County	0	
Caroline County	0	
Calvert County	0	
Baltimore County	0	
Baltimore City	0	
Anne Arundel County	0	
Allegany County	0	



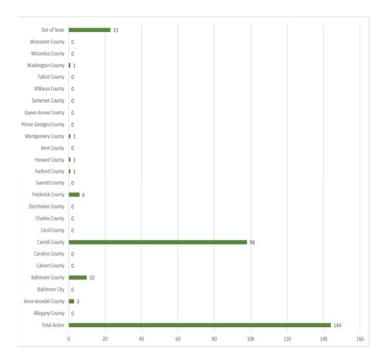
Eastern Elevator Service and Sales Company

Apprentices Active – 15
New Apprentices Enrolled in 2017 – 6
Apprentices Completed in 2017 – 1
Apprentices Cancelled – 2
Male – 15
Female – 0
Age 18-27 – 10
Age 28-37 – 3
Age 38-47 – 2
Age 48-57 – 0
Age 58-67 – 0
Age Undeclared – 0
White (not Hispanic) – 15
Black (not Hispanic) – 0
Hispanic – 0
American Indian or Alaskan – 0
Asian/Pacific Islander – 0
Race Other -0
Race Undeclared – 0



Electrical Apprenticeship Program of Carroll County Maryland





Ellicott Dredges, LLC

Apprentices Active – 4		
New Apprentices Enrolled in 2017 – 0	Unknown County	0
Apprentices Completed in 2017 – 0	Out of State	0
Apprentices Cancelled – 0	Worcester County Wicomico County	0
Male – 4	Washington County	0
Female – 0	Talbot County	0
Age 18-27 – 1	StMarys County	0
Age 28-37 – 1	Somerset County	0
0	Queen Annes County	0
Age 38-47 – 0	Prince Georges County	0
Age 48-57 – 1	Montgomery County	0
Age 58-67 – 1	Kent County	0
Age Undeclared – 0	Howard County	0
White (not Hispanic) – 0	Harford County	0
Black (not Hispanic) – 4	Garrett County	0
Hispanic – 0	Frederick County	0
American Indian or Alaskan – 0	Dorchester County	0
Asian/Pacific Islander – 0	Charles County	0
Race Other – 0	Cecil County	0
Race Undeclared – 0	Carroll County	0
Kace Olluecial eu – O	Caroline County	0
	Calvert County	0
	Baltimore County	2
	Baltimore City	2
	Anne Arundel County	0
	Allegany County	0

Finishing Trades Institute of Maryland, Virginia and Washington, DC

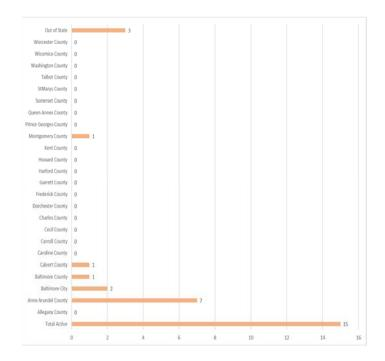
Apprentices Active – 466	Out of State 141	
New Apprentices Enrolled in 2017 – 144	Wontester County 0	
Apprentices Completed in 2017 – 15	Wicomico County 0	
Apprentices Cancelled – 56	Washington County 0	
Male – 455	Taibot County 0	
	StMarys County 0 Somerset County B 6	
Female – 11	Queen Annes County 5	
Age 18-27 – 164	Prince Georges County 66	
Age 28-37 – 182	Montgomery County 27	
Age 38-47 – 76	Kent County 0	
Age 48-57 – 37	Howard County 1 4	
Age 58-67 – 7	Harford County 0 Garrett County 0	
6	Frederick County 9	
Age Undeclared – 0	Dorchester County 0	
White (not Hispanic) – 96	Charles County 🔟 7	
Black (not Hispanic) – 133	Cecil County 0	
Hispanic – 230	Carroll County 1	
American Indian or Alaskan – 0	Caroline County 1 Calvert County 3	
Asian/Pacific Islander – 1	Baltimore County	
	Baltimore Oty	
Race Other – 6	Anne Arundel County 31	
Race Undeclared - 0	Allegany County 2	
	Total Active	-
	0 50 100 150 200 250 300 350 400	450

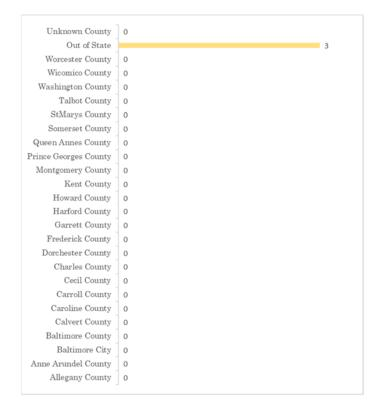
Fireguard, LLC

Apprentices Active - 15 New Apprentices Enrolled in 2017 - 3Apprentices Completed in 2017 - 0Apprentices Cancelled – 11 Male - 15 Female - 0Age 18-27 - 3 Age 28-37 -10 Age 38-47 - 1 Age 48-57 - 1 Age 58-67 – 0 Age Undeclared -0White (not Hispanic) -9Black (not Hispanic) – 5 Hispanic - 1 American Indian or Alaskan - 0 Asian/Pacific Islander -0Race Other -0Race Undeclared – 0

Flowserve Corporation

Apprentices Active - 3 New Apprentices Enrolled in 2017 – 0 Apprentices Completed in 2017 - 0Apprentices Cancelled – 0 Male - 3Female – 0 Age 18-27 – 2 Age 28-37 – 1 Age 38-47 - 0 Age 48-57 - 0 Age 58-67 – 0 Age Undeclared -0White (not Hispanic) -3Black (not Hispanic) -0Hispanic - 0American Indian or Alaskan - 0 Asian/Pacific Islander – 0 Race Other -0Race Undeclared -0





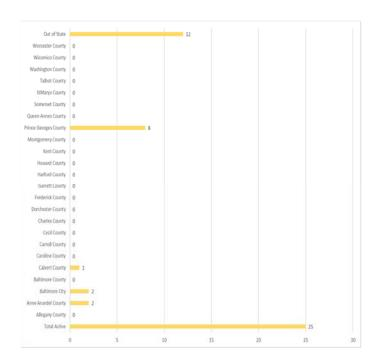
G.A. Smith Electric, Inc.

New Apprentices Enrolled in $2017 - 1$ Apprentices Completed in $2017 - 1$ Apprentices Cancelled $- 1$ Male $- 5$ Female $- 0$ Age $18-27 - 1$ Age $28-37 - 3$ Age $38-47 - 1$ Age $48-57 - 0$ Age $58-67 - 0$ Age Undeclared $- 0$ White (not Hispanic) $- 4$ Black (not Hispanic) $- 1$ Hispanic $- 0$ American Indian or Alaskan $- 0$ Asian/Pacific Islander $- 0$ Race Other $- 0$ Race Undeclared $- 0$	Apprentices Active – 5
Apprentices Cancelled -1 Male -5 Female -0 Age 18-27 -1 Age 28-37 -3 Age 38-47 -1 Age 38-47 -1 Age 48-57 -0 Age 58-67 -0 Age Undeclared -0 White (not Hispanic) -4 Black (not Hispanic) -1 Hispanic -0 American Indian or Alaskan -0 Asian/Pacific Islander -0 Race Other -0	New Apprentices Enrolled in 2017 – 1
$\begin{tabular}{lllllllllllllllllllllllllllllllllll$	Apprentices Completed in 2017 – 1
Female = 0 $Age 18-27 - 1$ $Age 28-37 - 3$ $Age 38-47 - 1$ $Age 48-57 - 0$ $Age 58-67 - 0$ $Age Undeclared - 0$ $White (not Hispanic) - 4$ $Black (not Hispanic) - 1$ $Hispanic - 0$ $American Indian or Alaskan - 0$ $Asian/Pacific Islander - 0$ $Race Other - 0$	Apprentices Cancelled – 1
Age $18-27 - 1$ Age $28-37 - 3$ Age $38-47 - 1$ Age $48-57 - 0$ Age $58-67 - 0$ Age Undeclared -0 White (not Hispanic) -4 Black (not Hispanic) -1 Hispanic -0 American Indian or Alaskan -0 Asian/Pacific Islander -0 Race Other -0	Male – 5
Age $28-37 - 3$ Age $38-47 - 1$ Age $48-57 - 0$ Age $58-67 - 0$ Age Undeclared $- 0$ White (not Hispanic) $- 4$ Black (not Hispanic) $- 1$ Hispanic $- 0$ American Indian or Alaskan $- 0$ Asian/Pacific Islander $- 0$ Race Other $- 0$	Female – 0
Age $38-47 - 1$ Age $48-57 - 0$ Age $58-67 - 0$ Age Undeclared $- 0$ White (not Hispanic) $- 4$ Black (not Hispanic) $- 1$ Hispanic $- 0$ American Indian or Alaskan $- 0$ Asian/Pacific Islander $- 0$ Race Other $- 0$	Age 18-27 – 1
Age $48-57 - 0$ Age $58-67 - 0$ Age Undeclared -0 White (not Hispanic) -4 Black (not Hispanic) -1 Hispanic -0 American Indian or Alaskan -0 Asian/Pacific Islander -0 Race Other -0	Age 28-37 – 3
Age 58-67 $- 0$ Age Undeclared $- 0$ White (not Hispanic) $- 4$ Black (not Hispanic) $- 1$ Hispanic $- 0$ American Indian or Alaskan $- 0$ Asian/Pacific Islander $- 0$ Race Other $- 0$	Age 38-47 – 1
Age Undeclared – 0 White (not Hispanic) – 4 Black (not Hispanic) – 1 Hispanic – 0 American Indian or Alaskan – 0 Asian/Pacific Islander – 0 Race Other – 0	Age 48-57 – 0
White (not Hispanic) – 4 Black (not Hispanic) – 1 Hispanic – 0 American Indian or Alaskan – 0 Asian/Pacific Islander – 0 Race Other – 0	Age 58-67 – 0
Black (not Hispanic) – 1 Hispanic – 0 American Indian or Alaskan – 0 Asian/Pacific Islander – 0 Race Other – 0	Age Undeclared – 0
Hispanic – 0 American Indian or Alaskan – 0 Asian/Pacific Islander – 0 Race Other – 0	White (not Hispanic) – 4
American Indian or Alaskan – 0 Asian/Pacific Islander – 0 Race Other – 0	Black (not Hispanic) – 1
Asian/Pacific Islander – 0 Race Other – 0	Hispanic – 0
Race Other -0	American Indian or Alaskan – 0
	Asian/Pacific Islander – 0
Race Undeclared – 0	Race Other -0
	Race Undeclared – 0

Out of State	-	1			
Worcester County	0				
Wicomico County	0				
Washington County	0				
Talbot County	0				
StMarys County	0				
Somerset County	0				
Queen Annes County	0				
rince Georges County		1			
Montgomery County	0				
Kent County	0				
Howard County	0				
Harford County	0				
Garrett County	0				
Frederick County	0				
Dorchester County	0				
Charles County			2		
Cecil County	0				
Carroll County	0				
Caroline County	0				
Calvert County		1			
Baltimore County	0				
Baltimore City	0				
Anne Arundel County	0				
Allegany County	0				
Total Active			1		5

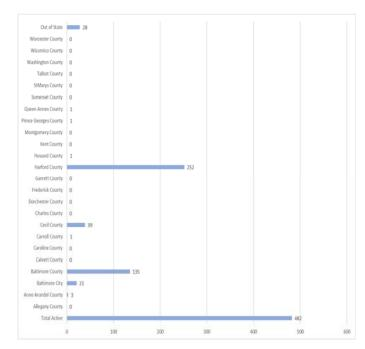
Goel Services, Inc.

Apprentices Active -25
New Apprentices Enrolled in 2017 – 6
Apprentices Completed in 2017 – 3
Apprentices Cancelled – 4
Male – 25
Female – 0
Age 18-27 – 145
Age 28-37 – 6
Age 38-47 – 3
Age 48-57 – 0
Age 58-67 – 1
Age Undeclared – 0
White (not Hispanic) – 6
Black (not Hispanic) – 9
Hispanic – 7
American Indian or Alaskan – 0
Asian/Pacific Islander – 3
Race Other -0
Race Undeclared – 0



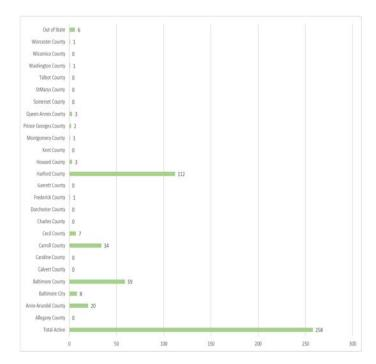
Harford County Electrical Contractors Association

Apprentices Active - 482 New Apprentices Enrolled in 2017 – 122 Apprentices Completed in 2017 – 70 Apprentices Cancelled – 42 Male - 477 Female - 5Age 18-27 - 331 Age 28-37 - 128 Age 38-47 - 19 Age 48-57 - 4 Age 58-67 – 0 Age Undeclared -0White (not Hispanic) – 418 Black (not Hispanic) - 37 Hispanic - 10 American Indian or Alaskan - 3 Asian/Pacific Islander - 8 Race Other -6Race Undeclared - 0



Heating & Air Conditioning Contractors of Maryland

Apprentices Active - 258 New Apprentices Enrolled in 2017 - 63 Apprentices Completed in 2017 – 27 Apprentices Cancelled – 40 Male - 257 Female - 1 Age 18-27 - 165 Age 28-37 – 75 Age 38-47 - 12 Age 48-57 – 6 Age 58-67 – 0 Age Undeclared -0White (not Hispanic) - 231 Black (not Hispanic) - 18 Hispanic - 7 American Indian or Alaskan – 0 Asian/Pacific Islander – 2 Race Other -0Race Undeclared -0

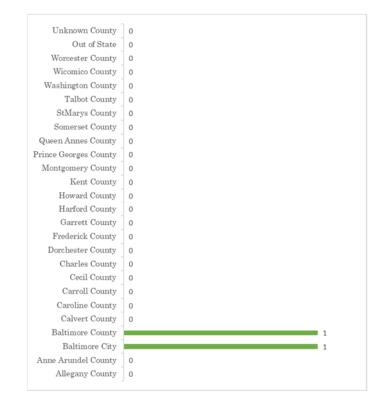


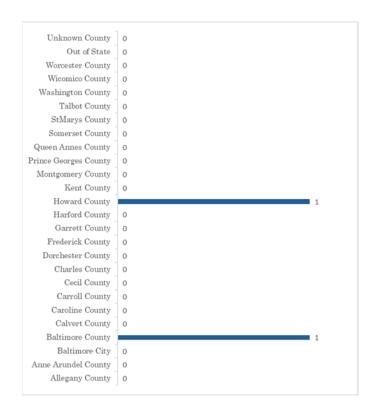
Hilgartner Natural Stone Company

Apprentices Active – 2
New Apprentices Enrolled in $2017 - 0$
Apprentices Completed in 2017 – 1
Apprentices Cancelled – 1
Male – 2
Female – 0
Age 18-27 – 1
Age 28-37 – 0
Age 38-47 – 0
Age 48-57 – 0
Age 58-67 – 0
Age Undeclared – 0
White (not Hispanic) -2
Black (not Hispanic)- 0
American Indian or Alaskan – 0
Asian/Pacific Islander – 0
Race Other -0
Race Undeclared – 0

Holmatro, Inc.	Ho	matro,	Inc.
----------------	----	--------	------

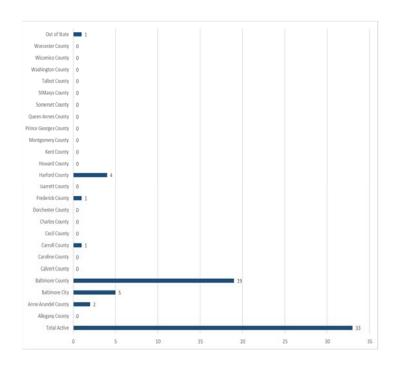
Apprentices Active – 2
New Apprentices Enrolled in 2017 – 0
Apprentices Completed in 2017 – 0
Apprentices Cancelled – 0
Male – 2
Female – 0
Age 18-27 – 0
Age 28-37 – 1
Age 38-47 – 1
Age 48-57 – 0
Age 58-67 – 0
Age Undeclared – 0
White (not Hispanic) – 1
Black (not Hispanic) – 1
Hispanic – 0
American Indian or Alaskan – 0
Asian/Pacific Islander – 0
Race Other -0
Race Undeclared – 0





Hudak's Insulation, Inc.

Apprentices Active – 33 New Apprentices Enrolled in 2017 - 0Apprentices Completed in 2017 – 2 Apprentices Cancelled - 15 Male - 32Female - 1 Age 18-27 – 17 Age 28-37 – 13 Age 38-47 – 2 Age 48-57 - 1 Age 58-67 – 0 Age Undeclared – 0 White (not Hispanic) -20Black (not Hispanic) - 6Hispanic - 7 American Indian or Alaskan - 0 Asian/Pacific Islander – 0 Race Other -0Race Undeclared – 0



Human Genome Sciences, Inc.

Apprentices Active - 1 New Apprentices Enrolled in 2017 - 1 Apprentices Completed in 2017 - 0Apprentices Cancelled -0Male - 1Female – 0 Age 18-27 – 0 Age 28-37 - 1 Age 38-47 – 0 Age 48-57 – 0 Age 58-67 – 0 Age Undeclared – 0 White (not Hispanic) -0Black (not Hispanic) 01 Hispanic - 0American Indian or Alaskan - 0 Asian/Pacific Islander - 0 Race Other -0Race Undeclared -0

Unknown County	0
Out of State	1
Worcester County	0
Wicomico County	0
Washington County	0
Talbot County	0
StMarys County	0
Somerset County	0
Queen Annes County	0
Prince Georges County	0
Montgomery County	0
Kent County	0
Howard County	0
Harford County	0
Garrett County	0
Frederick County	0
Dorchester County	0
Charles County	0
Cecil County	0
Carroll County	0
Caroline County	0
Calvert County	0
Baltimore County	0
Baltimore City	0
Anne Arundel County	0
Allegany County	0

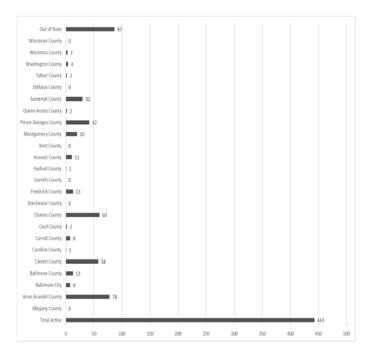
Independent Electrical Contractors (IEC) Chesapeake, Inc.

Apprentices Active - 1,018 New Apprentices Enrolled in 2017 - 280 Apprentices Completed in 2017 - 76 Apprentices Cancelled - 251 Male - 996 Female - 22Age 18-27 - 498 Age 28-37 - 377 Age 38-47 – 105 Age 48-57 - 28 Age 58-67 – 9 Age Undeclared – 2 White (not Hispanic) - 508 Black (not Hispanic) - 314 Hispanic - 147 American Indian or Alaskan – 5 Asian/Pacific Islander - 18 Race Other -22Race Undeclared - 4

Out of State		322		
Worcester County	2			
Wicomico County	1			
Washington County	13			
Talbot County	0			
StMarys County	0			
Somerset County	27			
Queen Annes County	1 11			
Prince Georges County	139			
Montgomery County	85			
Kent County	0			
Howard County	37			
Harford County	15			
Garrett County	0			
Frederick County	56			
Dorchester County	2			
Charles County	38			
Cecil County	1 7			
Carroll Courty	1 3			
Caroline County	0			
Calvert County	1 9			
Baltimore County	52			
Baltimore City	30			
Anne Arundel County	149			
Allegany County	0			
Total Active				1018

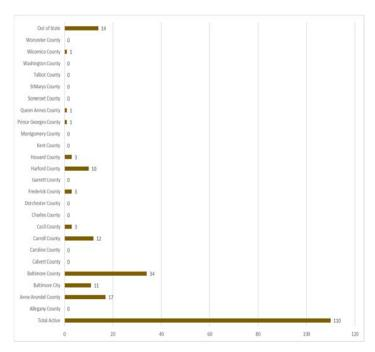
International Union of Elevator Constructors, Local No. 10 JAC

Apprentices Active – 443
New Apprentices Enrolled in 2017 – 123
Apprentices Completed in 2017 – 47
Apprentices Cancelled – 29
Male – 435
Female – 8
Age 18-27 – 146
Age 28-37 – 203
Age 38-47 – 69
Age 48-57 – 22
Age 58-67 – 3
Age Undeclared – 0
White (not Hispanic) – 355
Black (not Hispanic) – 61
Hispanic – 16
American Indian or Alaskan – 2
Asian/Pacific Islander – 4
Race Other – 5
Race Undeclared – 0



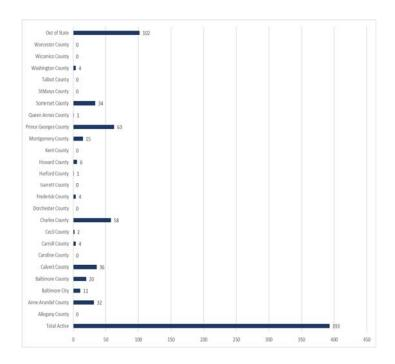
International Union of Elevator Constructors, Local No. 9 JAC

Apprentices Active - 110 New Apprentices Enrolled in 2017 - 18 Apprentices Completed in 2017 - 0Apprentices Cancelled – 0 Male - 110 Female - 8 Age 18-27 - 26 Age 28-37 - 45 Age 38-47 - 24 Age 48-57 - 10 Age 58-67 – 5 Age Undeclared -0White (not Hispanic) - 100 Black (not Hispanic) - 8 Hispanic - 16 American Indian or Alaskan - 2 Asian/Pacific Islander - 0 Race Other -0Race Undeclared - 0



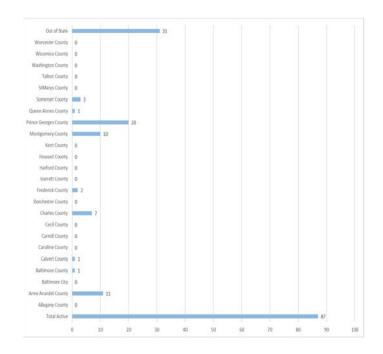
Ironworkers Local No. 5 JATC

Apprentices Active - 393 New Apprentices Enrolled in 2017 - 153 Apprentices Completed in 2017 – 32 Apprentices Cancelled - 54 Male - 388Female - 5Age 18-27 - 186 Age 28-37 - 148 Age 38-47 – 47 Age 48-57 – 12 Age 58-67 – 0 Age Undeclared -0White (not Hispanic) - 222 Black (not Hispanic) - 111 Hispanic - 46 American Indian or Alaskan - 5 Asian/Pacific Islander - 1 Race Other - 7 Race Undeclared - 1



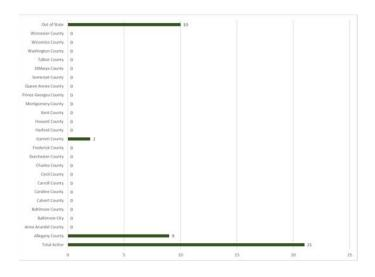
Ironworkers Local No. 5S JATC

Apprentices Active - 87 New Apprentices Enrolled in 2017 - 46 Apprentices Completed in 2017 - 0Apprentices Cancelled - 12 Male - 83Female - 4 Age 18-27 – 36 Age 28-37 – 23 Age 38-47 – 18 Age 48-57 – 8 Age 58-67 – 2 Age Undeclared – 0 White (not Hispanic) - 26 Black (not Hispanic) – 25 Hispanic - 27 American Indian or Alaskan - 0 Asian/Pacific Islander – 6 Race Other – 3 Race Undeclared – 0



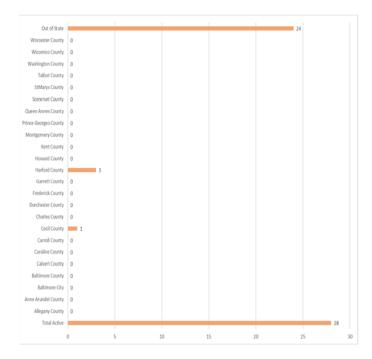
Ironworkers Local No. 568 JATC

Apprentices Active – 21 New Apprentices Enrolled in 2017 – 0 Apprentices Completed in 2017 - 0Apprentices Cancelled – 9 Male - 21Female – 0 Age 18-27 - 11 Age 28-37 - 6 Age 38-47 – 4 Age 48-57 - 0 Age 58-67 – 0 Age Undeclared -0White (not Hispanic) -20Black (not Hispanic) - 1 Hispanic - 0American Indian or Alaskan - 0 Asian/Pacific Islander - 0 Race Other -0Race Undeclared -0




J.F. Sobieski Mechanical Contractors

Apprentices Active – 28 New Apprentices Enrolled in 2017 – 3 Apprentices Completed in 2017 - 0Apprentices Cancelled – 25 Male - 28Female - 0Age 18-27 – 10 Age 28-37 - 12 Age 38-47 – 6 Age 48-57 - 0 Age 58-67 – 0 Age Undeclared -0White (not Hispanic) – 25 Black (not Hispanic) – 1 Hispanic - 2American Indian or Alaskan - 0 Asian/Pacific Islander – 0 Race Other -0Race Undeclared – 0



John W. Tieder, Inc.

Apprentices Active – 10
New Apprentices Enrolled in 2017 – 4
Apprentices Completed in 2017 – 2
Apprentices Cancelled – 2
Male – 10
Female – 0
Age 18-27 – 6
Age 28-37 – 1
Age 38-47 – 2
Age 48-57 – 1
Age 58-67 – 0
Age Undeclared – 0
White (not Hispanic) – 7
Black (not Hispanic) – 3
Hispanic – 0
American Indian or Alaskan – 0
Asian/Pacific Islander – 0
Race Other -0
Race Undeclared – 0

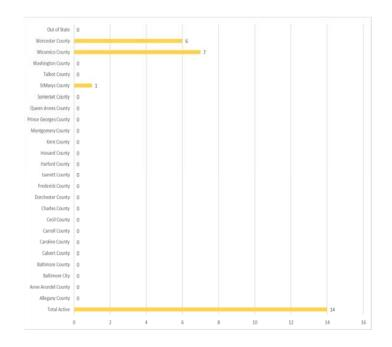


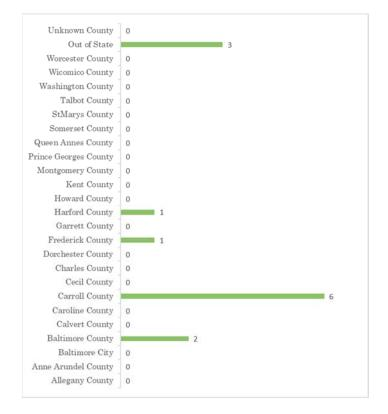
Joseph M. Zimmer, Inc.

Apprentices Active - 14 New Apprentices Enrolled in 2017 - 8 Apprentices Completed in 2017 - 5 Apprentices Cancelled – 0 Male - 14Female - 0Age 18-27 - 9 Age 28-37 - 3 Age 38-47 - 1 Age 48-57 - 1 Age 58-67 – 0 Age Undeclared -0White (not Hispanic) - 13 Black (not Hispanic) – 1 American Indian or Alaskan - 0 Asian/Pacific Islander - 0 Race Other -0Race Undeclared - 0

Judd Fire Protection, LLC

Apprentices Active – 13
New Apprentices Enrolled in 2017 – 6
Apprentices Completed in 2017 – 0
Apprentices Cancelled – 0
Male – 13
Female – 0
Age 18-27 – 11
Age 28-37 – 2
Age 38-47 – 0
Age 48-57 – 0
Age 58-67 – 0
Age Undeclared – 0
White (not Hispanic) – 13
Black (not Hispanic) – 0
Hispanic – 0
American Indian or Alaskan – 0
Asian/Pacific Islander – 0
Race Other -0
Race Undeclared – 0



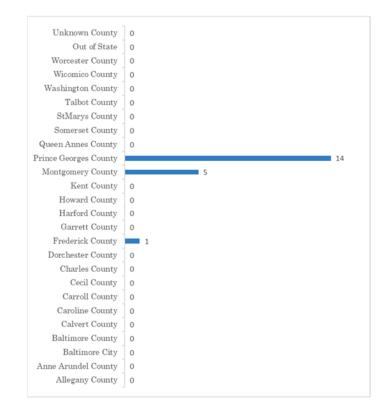


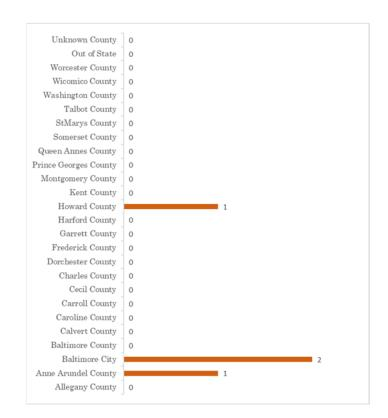
Karon Masonry, Inc.

Apprentices Active – 20
New Apprentices Enrolled in 2017 – 13
Apprentices Completed in 2017 – 0
Apprentices Cancelled – 0
Male – 20
Female – 0
Age 18-27 – 3
Age 28-37 – 15
Age 38-47 – 1
Age 48-57 – 1
Age 58-67 – 0
Age Undeclared – 0
White (not Hispanic) -0
Black (not Hispanic) – 0
Hispanic – 20
American Indian or Alaskan – 0
Asian/Pacific Islander – 0
Race Other -0
Race Undeclared – 0



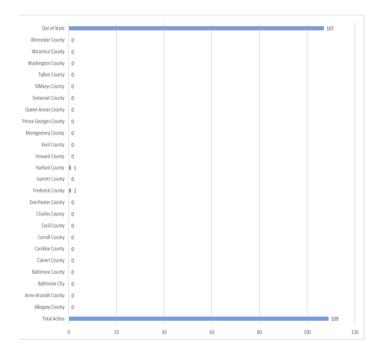
Apprentices Active – 4
New Apprentices Enrolled in 2017 – 0
Apprentices Completed in 2017 – 0
Apprentices Cancelled – 0
Male – 3
Female - 1
Age 18-27 – 0
Age 28-37 – 3
Age 38-47 – 1
Age 48-57 – 0
Age 58-67 – 0
Age Undeclared – 0
White (not Hispanic) – 3
Black (not Hispanic) – 1
Hispanic – 0
American Indian or Alaskan – 0
Asian/Pacific Islander – 0
Race Other -0
Race Undeclared – 0





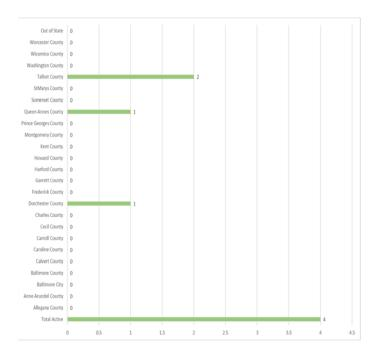
Kinsley Construction, Inc.

Apprentices Active – 109
New Apprentices Enrolled in 2017 – 26
Apprentices Completed in $2017 - 0$
Apprentices Cancelled – 11
Male – 107
Female – 2
Age 18-27 – 105
Age 28-37 – 4
Age 38-47 – 0
Age 48-57 – 0
Age 58-67 – 0
Age Undeclared -0
White (not Hispanic) – 95
Black (not Hispanic) – 5
Hispanic – 7
American Indian or Alaskan – 0
Asian/Pacific Islander – 0
Race Other – 2
Race Undeclared – 0



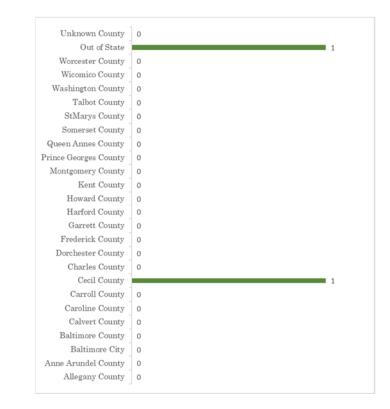
Kleppinger Electric Company, Inc.

Apprentices Active - 4 New Apprentices Enrolled in 2017 - 0Apprentices Completed in 2017 – 1 Apprentices Cancelled – 0 Male - 4Female - 0 Age 18-27 - 3 Age 28-37 - 1 Age 38-47 – 0 Age 48-57 - 0 Age 58-67 – 0 Age Undeclared – 0 White (not Hispanic) -4Black (not Hispanic) -0Hispanic - 0American Indian or Alaskan - 0 Asian/Pacific Islander – 0 Race Other – 0 Race Undeclared – 0



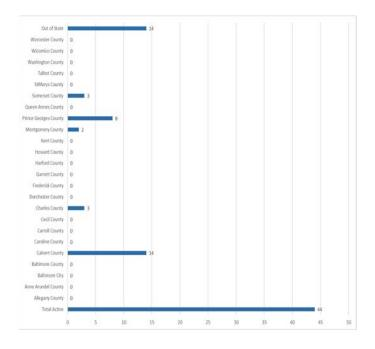
KMP Mechanical, LLC

Apprentices Active – 2
New Apprentices Enrolled in 2017 – 1
Apprentices Completed in 2017 – 0
Apprentices Cancelled – 0
Male – 2
Female – 0
Age 18-27 – 2
Age 28-37 – 0
Age 38-47 – 0
Age 48-57 – 0
Age 58-67 – 0
Age Undeclared – 0
White (not Hispanic) -2
Black (not Hispanic) – 0
Hispanic – 0
American Indian or Alaskan – 0
Asian/Pacific Islander – 0
Race Other -0
Race Undeclared – 0



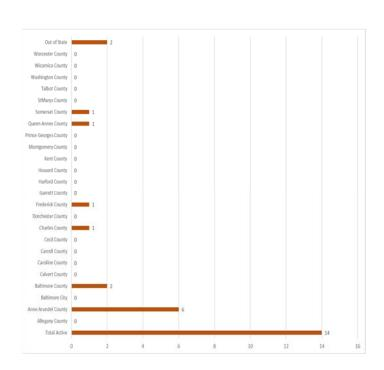
Laborers' Joint Training Fund of Washington DC and Vicinity

Apprentices Active – 44
New Apprentices Enrolled in $2017 - 0$
Apprentices Completed in 2017 – 3
Apprentices Cancelled – 33
Male – 34
Female – 10
Age 18-27 – 11
Age 28-37 – 19
Age 38-47 – 7
Age 48-57 – 7
Age 58-67 – 0
Age Undeclared – 0
White (not Hispanic) – 1
Black (not Hispanic) – 38
Hispanic – 5
American Indian or Alaskan – 0
Asian/Pacific Islander – 0
Race Other -0
Race Undeclared – 0



Livingston Fire Protection, Inc.

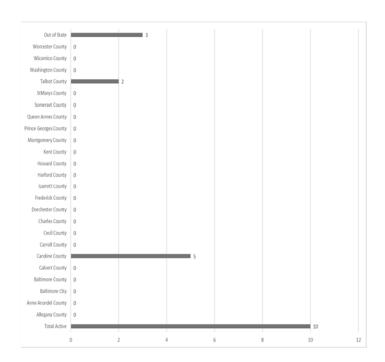
Apprentices Active - 14 New Apprentices Enrolled in 2017 – 4 Apprentices Completed in 2017 - 3 Apprentices Cancelled – 0 Male - 14Female - 0Age 18-27 – 7 Age 28-37 - 4 Age 38-47 – 2 Age 48-57 - 1 Age 58-67 – 0 Age Undeclared – 0 White (not Hispanic) - 9 Black (not Hispanic) – 5 Hispanic - 0American Indian or Alaskan - 0 Asian/Pacific Islander – 0 Race Other -0Race Undeclared - 0



Lywood Electric, Inc.

_

Apprentices Active – 10
New Apprentices Enrolled in 2017 – 6
Apprentices Completed in 2017 – 1
Apprentices Cancelled – 3
Male – 10
Female – 0
Age 18-27 – 4
Age 28-37 – 4
Age 38-47 – 1
Age 48-57 – 1
Age 58-67 – 0
Age Undeclared – 0
White (not Hispanic) – 7
Black (not Hispanic) – 3
Hispanic – 0
American Indian or Alaskan – 0
Asian/Pacific Islander – 0
Race Other -0
Race Undeclared – 0



Maryland Environmental Service

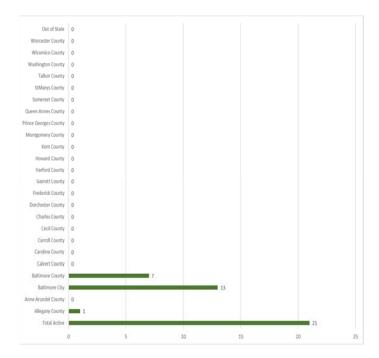
Apprentices Active – 23 New Apprentices Enrolled in 2017 - 0Apprentices Completed in 2017 - 5 Apprentices Cancelled – 0 Male - 23Female - 0Age 18-27 - 10 Age 28-37 – 6 Age 38-47 - 6 Age 48-57 - 1 Age 58-67 – 0 Age Undeclared – 0 White (not Hispanic) - 15 Black (not Hispanic) – 5 Hispanic - 1 American Indian or Alaskan - 1 Asian/Pacific Islander – 0 Race Other -1Race Undeclared - 0

Out of State	0					
Worcester County	0					
Wicomico County	2					
Washington County	1					
Talbot County	1					
StMarys County	0					
Somerset County	1					
Queen Annes County	1					
Prince Georges County	2					
Montgomery County	0					
Kent County	0					
Howard County	1					
Harford County	1					
Garrett County	0					
Frederick County	0					
Dorchester County	0					
Charles County		3				
Cecil County	0					
Carroll County	2					
Caroline County	0					
Calvert County	1					
Baltimore County	1					
Baltimore City	2					
Anne Arundel County	2					
Allegany County	2					
Total Active			14.4			23
	0	5	10	15	20	1

Maryland Laborers' Joint Apprenticeship and Training Committee

Apprentices Active – 21
New Apprentices Enrolled in $2017 - 0$
Apprentices Completed in 2017 – 2
Apprentices Cancelled – 9
Male – 21
Female – 0
Age 18-27 – 2
Age 28-37 – 10
Age 38-47 – 7
Age 48-57 – 1
Age 58-67 – 1
Age Undeclared – 0
White (not Hispanic) – 1
Black (not Hispanic) – 20
Hispanic – 0
American Indian or Alaskan – 0
Asian/Pacific Islander – 0
Race Other -0
Race Undeclared – 0

_



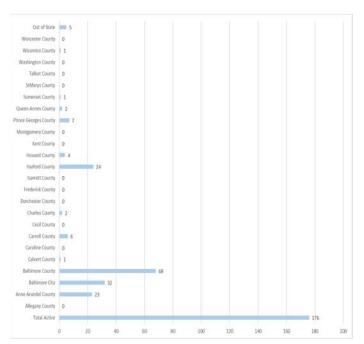
Maryland Plumbing, Heating, and Cooling Contractors, Inc.

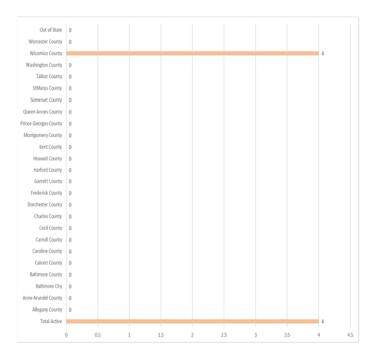
Apprentices Active - 176 New Apprentices Enrolled in 2017 - 11 Apprentices Completed in 2017 - 3 Apprentices Cancelled – 5 Male - 176 Female - 0Age 18-27 - 50 Age 28-37 - 68 Age 38-47 - 41 Age 48-57 - 13 Age 58-67 – 4 Age Undeclared – 0 White (not Hispanic) - 139 Black (not Hispanic) – 25 Hispanic - 8 American Indian or Alaskan - 3 Asian/Pacific Islander - 1 Race Other -0Race Undeclared – 0



Apprentices Active – 4
New Apprentices Enrolled in 2017 – 1
Apprentices Completed in 2017 – 0
Apprentices Cancelled – 1
Male – 4
Female – 0
Age 18-27 – 4
Age 28-37 – 0
Age 38-47 – 0
Age 48-57 – 0
Age 58-67 – 0
Age Undeclared – 0
White (not Hispanic) – 4
Black (not Hispanic) – 0
Hispanic – 0
American Indian or Alaskan – 0
Asian/Pacific Islander – 0
Race Other -0
Race Undeclared – 0

_





Matthews & Pierce Masonry, Inc.

Apprentices Active – 4
New Apprentices Enrolled in 2017 – 0
Apprentices Completed in 2017 – 0
Apprentices Cancelled – 3
Male – 4
Female – 0
Age 18-27 – 2
Age 28-37 – 2
Age 38-47 – 0
Age 48-57 – 0
Age 58-67 – 0
Age Undeclared – 0
White (not Hispanic) – 3
Black (not Hispanic) – 1
Hispanic – 0
American Indian or Alaskan – 0
Asian/Pacific Islander – 0
Race Other -0
Race Undeclared- 0

Total Active)	0.5	1	1.5	2	2.5	3	3.5	4	4
Allegany County	0									
Anne Arundel County	0									
Baltimore City	0									
	0									
	0									
Caroline County	0									
	0									
Cecil County	0									
	0									
Dorchester County	0									
Frederick County	0									
	0									
Harford County	0									
Howard County	0									
Kent County	0									
Montgomery County	0									
rince Georges County	0									
Queen Annes County										
Somerset County				_		_			4	
StMarys County	0									
Talbot County	0									
Washington County	0									
Wicomico County	0									
Worcester County	0									
Out of State	0									

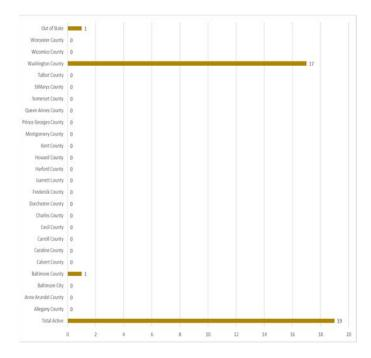
McGlothlin & Benham Electric Company, Inc.

Apprentices Active – 1	Unknown County	0
New Apprentices Enrolled in 2017 – 1	Out of State	0
Apprentices Completed in $2017 - 0$	Worcester County	0
Apprentices Cancelled -0	Wicomico County	0
Male - 1	Washington County	0
Female – 0	Talbot County	0
	StMarys County	0
Age 18-27 – 1	Somerset County	0
Age 28-37 – 0	Queen Annes County	0
Age 38-47 – 0	Prince Georges County	0
Age 48-57 – 0	Montgomery County	0
Age 58-67 – 0	Kent County	0
Age Undeclared -0	Howard County	0
White (not Hispanic) – 1	Harford County	0
Black (not Hispanic) – 0	Garrett County	0
Hispanic – 0	Frederick County	0
American Indian or Alaskan – 0	Dorchester County	0
Asian/Pacific Islander – 0	Charles County	0
Race Other -0	Cecil County	1
Race Undeclared – 0	Carroll County	0
Kate Olidecialed – 0	Caroline County	0
	Calvert County	0
	Baltimore County	0
	Baltimore City	0
	Anne Arundel County	0

Allegany County 0

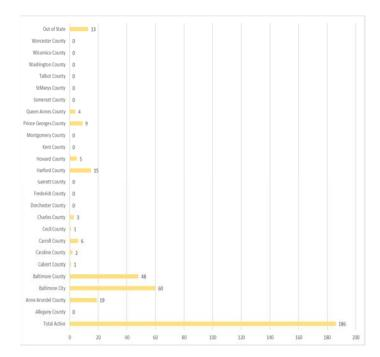
Maryland Division of Corrections Correctional Apprenticeship Committee

Apprentices Active – 19
New Apprentices Enrolled in 2017 – 0
Apprentices Completed in 2017 – 16
Apprentices Cancelled – 0
Male – 19
Female – 0
Age 18-27 – 1
Age 28-37 – 2
Age 38-47 – 11
Age 48-57 – 4
Age 58-67 – 1
Age Undeclared – 0
White (not Hispanic) – 4
Black (not Hispanic) – 14
Hispanic – 1
American Indian or Alaskan – 0
Asian/Pacific Islander – 0
Race Other -0
Race Undeclared – 0



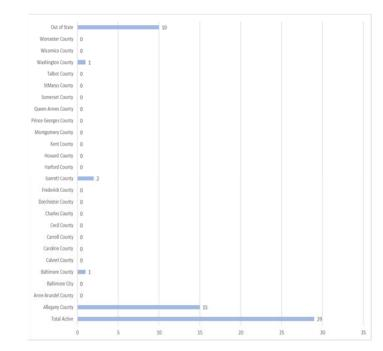
Mid-Atlantic Carpenters' Training Centers (Baltimore)

Apprentices Active – 186 New Apprentices Enrolled in 2017 - 93 Apprentices Completed in 2017 – 8 Apprentices Cancelled – 46 Male - 163 Female - 23 Age 18-27 - 75 Age 28-37 - 62 Age 38-47 - 26 Age 48-57 - 20 Age 58-67 – 3 Age Undeclared -0White (not Hispanic) - 113 Black (not Hispanic) - 55 Hispanic - 14 American Indian or Alaskan - 0 Asian/Pacific Islander – 2 Race Other -2Race Undeclared -0



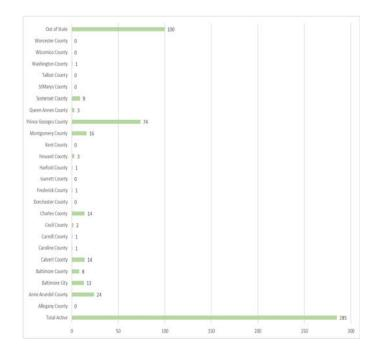
Mid-Atlantic Carpenters' Training Centers (Cumberland)

Apprentices Active - 29 New Apprentices Enrolled in 2017 - 5Apprentices Completed in 2017 - 0Apprentices Cancelled – 4 Male - 27Female - 2 Age 18-27 - 19 Age 28-37 - 4 Age 38-47 - 6 Age 48-57 - 0 Age 58-67 – 0 Age Undeclared -0White (not Hispanic) - 29 Black (not Hispanic) -0Hispanic - 0American Indian or Alaskan - 0 Asian/Pacific Islander – 0 Race Other -0Race Undeclared - 0



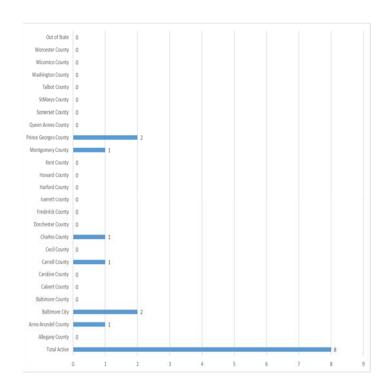
Mid-Atlantic Carpenters' Training Centers (Washington, DC)

Apprentices Active - 285 New Apprentices Enrolled in 2017 - 110 Apprentices Completed in 2017 - 5Apprentices Cancelled - 72 Male - 265 Female - 20 Age 18-27 - 95 Age 28-37 – 120 Age 38-47 - 39 Age 48-57 – 26 Age 58-67 – 4 Age Undeclared -0White (not Hispanic) - 89 Black (not Hispanic) - 147 Hispanic - 42 American Indian or Alaskan - 1 Asian/Pacific Islander - 0 Race Other -6Race Undeclared -0



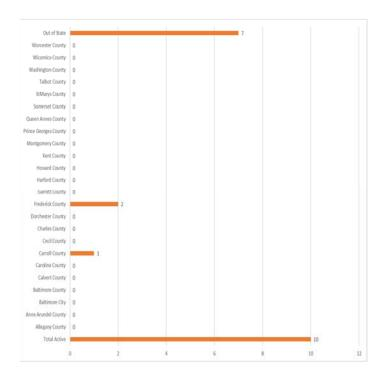
Minnicks, Inc.

Apprentices Active - 8 New Apprentices Enrolled in 2017 – 1 Apprentices Completed in 2017 – 1 Apprentices Cancelled – 2 Male - 8Female-0Age 18-27 – 0 Age 28-37 - 1 Age 38-47 - 6 Age 48-57 - 1 Age 58-67 – 0 Age Undeclared – 0 White (not Hispanic) - 6Black (not Hispanic) -2Hispanic - 0American Indian or Alaskan - 0 Asian/Pacific Islander – 0 Race Other -0Race Undeclared - 0



Monocacy Valley Electric, Inc.

Apprentices Active – 10
New Apprentices Enrolled in 2017 – 3
Apprentices Completed in 2017 – 0
Apprentices Cancelled – 2
Male – 10
Female – 0
Age 18-27 – 6
Age 28-37 – 3
Age 38-47 – 0
Age 48-57 – 1
Age 58-67 – 0
Age Undeclared – 0
White (not Hispanic) – 10
Black (not Hispanic) – 0
Hispanic – 0
American Indian or Alaskan – 0
Asian/Pacific Islander – 0
Race Other -0
Race Undeclared – 0



Montgomery County Government Department of Correction & Rehabilitation

Apprentices Active – 2	Unknown County] 0
New Apprentices Enrolled in 2017 – 1	Out of State	0
Apprentices Completed in 2017 – 0	Worcester County	0
Apprentices Cancelled – 1	Wicomico County	0
Male – 1	Washington County	0
Female – 1	Talbot County	0
Age 18-27 – 1	StMarys County	0
Age 28-37 – 1	Somerset County	0
Age 38-47 – 0	Queen Annes County	0
Age $48-57 - 0$	Prince Georges County	0
	Montgomery County	2
Age 58-67 – 0	Kent County	0
Age Undeclared – 0	Howard County	0
White (not Hispanic) – 1	Harford County	0
Black (not Hispanic) – 0	Garrett County	0
Hispanic – 1	Frederick County	0
American Indian or Alaskan – 0	Dorchester County	0
Asian/Pacific Islander – 0	Charles County	0
Race Other -0	Cecil County	0
Race Undeclared – 0	Carroll County	0
Race Undeclared – 0	Caroline County	0
	Calvert County	0
	Baltimore County	0
	Baltimore City	0
	Anne Arundel County	0

Montgomery County Public Schools, Department of School Facilities

Allegany County 0

Allegany County 0

Apprentices Active – 4		-
New Apprentices Enrolled in $2017 - 0$	Unknown County	0
••	Out of State	0
Apprentices Completed in $2017 - 0$	Worcester County	0
Apprentices Cancelled – 0	Wicomico County	0
Male – 3	Washington County	0
Female – 1	Talbot County	0
Age 18-27 – 0	StMarys County	0
Age 28-37 – 3	Somerset County	0
Age 38-47 – 0	Queen Annes County	0
Age 48-57 – 0	Prince Georges County	0
Age 58-67 – 1	Montgomery County	2
Age Undeclared – 0	Kent County	0
	Howard County	0
White (not Hispanic) -2	Harford County	0
Black (not Hispanic) – 0	Garrett County	0
Hispanic – 0	Frederick County	1
American Indian or Alaskan – 0	Dorchester County	0
Asian/Pacific Islander – 1	Charles County	0
Race Other – 1	Cecil County	0
Race Undeclared – 0	Carroll County	1
Race Ondeclared 0	Caroline County	0
	Calvert County	0
	Baltimore County	0
	Baltimore City	0
	Anne Arundel County	0

MS Willett, Inc.

Apprentices Active – 2
New Apprentices Enrolled in $2017 - 0$
Apprentices Completed in 2017 – 2
Apprentices Cancelled – 0
Male – 2
Female – 0
Age 18-27 – 0
Age 28-37 – 2
Age 38-47 – 0
Age 48-57 – 0
Age 58-67 – 0
Age Undeclared – 0
White (not Hispanic) – 1
Black (not Hispanic) – 0
Hispanic – 0
American Indian or Alaskan – 0
Asian/Pacific Islander – 0
Race Other -0
Race Undeclared – 0

Netzer Metalcraft, Inc.

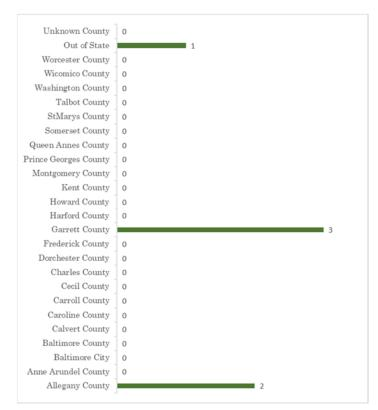
Apprentices Active – 1
New Apprentices Enrolled in 2017 – 0
Apprentices Completed in 2017 – 1
Apprentices Cancelled – 0
Male – 1
Female – 0
Age 18-27 – 0
Age 28-37 – 1
Age 38-47 – 0
Age 48-57 – 0
Age 58-67 – 0
Age Undeclared – 0
White (not Hispanic) – 1
Black (not Hispanic) – 0
Hispanic – 0
American Indian or Alaskan – 0
Asian/Pacific Islander – 0
Race Other -0
Race Undeclared – 0

Unknown County	0	
Out of State	0	
Worcester County	0	
Wicomico County	0	
Washington County	0	
Talbot County	0	
StMarys County	0	
Somerset County	0	
Queen Annes County	0	
Prince Georges County	0	
Montgomery County		
Kent County	0	
	0	
Howard County	0	
Harford County	0	
Garrett County	0	
Frederick County	0	
Dorchester County	0	
Charles County	0	
Cecil County	0	
Carroll County	0	
Caroline County	0	
Calvert County	0	
Baltimore County		1
Baltimore City	0	
Anne Arundel County		1
Allegany County	0	

Unknown County	0
Out of State	0
Worcester County	0
Wicomico County	0
Washington County	0
Talbot County	0
StMarys County	0
Somerset County	0
Queen Annes County	0
Prince Georges County	0
Montgomery County	0
Kent County	0
Howard County	0
Harford County	0
Garrett County	0
Frederick County	0
Dorchester County	0
Charles County	0
Cecil County	0
Carroll County	0
Caroline County	0
Calvert County	0
Baltimore County	0
Baltimore City	0
Anne Arundel County	
Allegany County	0

Newpage Corporation Electrical JAC

Apprentices Active – 6
New Apprentices Enrolled in $2017 - 0$
Apprentices Completed in $2017 - 0$
Apprentices Cancelled – 0
Male – 6
Female – 0
Age 18-27 – 0
Age 28-37 – 3
Age 38-47 – 2
Age 48-57 – 1
Age 58-67 – 0
Age Undeclared – 0
White (not Hispanic) – 6
Black (not Hispanic) – 0
Hispanic – 0
American Indian or Alaskan – 0
Asian/Pacific Islander – 0
Race Other -0
Race Undeclared – 0



Nickle Electrical Companies

Apprentices Active – 45
New Apprentices Enrolled in 2017 – 10
Apprentices Completed in 2017 – 4
Apprentices Cancelled – 5
Male – 44
Female – 1
Age 18-27 – 33
Age 28-37 – 11
Age 38-47 – 0
Age 48-57 – 1
Age 58-67 – 0
Age Undeclared – 0
White (not Hispanic) – 36
Black (not Hispanic) – 2
Hispanic – 6
American Indian or Alaskan – 0
Asian/Pacific Islander – 0
Race Other -1
Race Undeclared – 0

Out of State		-	-	-					41		
Worcester County	0										
Wicomico County	0										
Washington County	0										
Talbot County	0										
StMarys County	0										
Somerset County	0										
Queen Annes County	0										
Prince Georges County	0										
Montgomery County	0										
Kent County	0										
Howard County	0										
Harford County	0										
Garrett County	0										
Frederick County	0										
Dorchester County	0										
Charles County	0										
Cecil County	3										
Carroll County	0										
Caroline County	0										
Calvert County	0										
Baltimore County	0										
Baltimore City	= 1										
Anne Arundel County	0										
Allegany County	0										
Total Active										45	
	0	5	10	15	20	25	30	35	40	45	50
	U	5	10	15	20	25	50	55	40	45	50

NLG Insulation, Inc.

Apprentices Active – 7
New Apprentices Enrolled in 2017 – 0
Apprentices Completed in 2017 – 0
Apprentices Cancelled – 0
Male – 7
Female – 0
Age 18-27 – 1
Age 28-37 – 5
Age 38-47 – 1
Age 48-57 – 0
Age 58-67 – 0
Age Undeclared – 0
White (not Hispanic) – 1
Black (not Hispanic) – 4
Hispanic – 2
American Indian or Alaskan – 0
Asian/Pacific Islander – 0
Race Other -0
Race Undeclared – 0



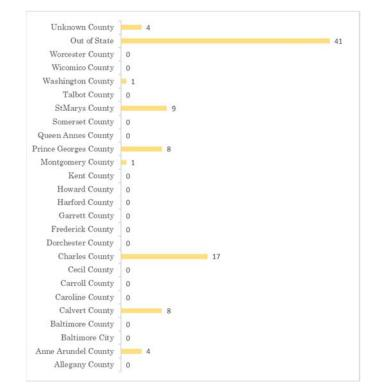
NLP Enterprises, Inc.

Apprentices Active – 4
New Apprentices Enrolled in 2017 – 1
Apprentices Completed in 2017 – 0
Apprentices Cancelled – 0
Male – 4
Female – 0
Age 18-27 – 1
Age 28-37 – 2
Age 38-47 – 1
Age 48-57 – 0
Age 58-67 – 0
Age Undeclared – 0
White (not Hispanic) -0
Black (not Hispanic) – 0
Hispanic – 0
American Indian or Alaskan – 0
Asian/Pacific Islander – 0
Race Other -0
Race Undeclared – 0

Unknown County	0	
Out of State	0	
Worcester County	0	
Wicomico County	0	
Washington County	0	
Talbot County	0	
StMarys County	0	
Somerset County	0	
Queen Annes County	0	
Prince Georges County		3
Montgomery County	1	
Kent County	0	
Howard County	0	
Harford County	0	
Garrett County	0	
Frederick County	0	
Dorchester County	0	
Charles County	0	
Cecil County	0	
Carroll County	0	
Caroline County	0	
Calvert County	0	
Baltimore County	0	
Baltimore City	0	
Anne Arundel County	0	

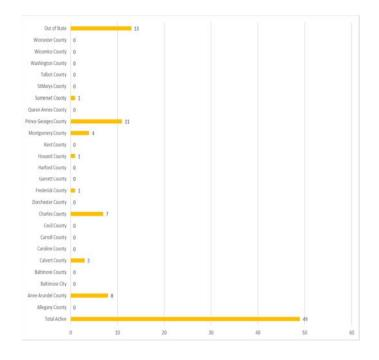
Operating Engineers JATC Local 77

New Apprentices Enrolled in 2017 – 0 Apprentices Completed in 2017 – 0 Apprentices Cancelled – 0 Male – 92 Female – 1
Apprentices Cancelled – 0 Male – 92
Male – 92
Female – 1
Age 18-27 – 30
Age 28-37 – 54
Age 38-47 – 8
Age 48-57 – 0
Age 58-67 – 0
Age Undeclared – 1
White (not Hispanic) – 70
Black (not Hispanic) – 19
Hispanic – 3
American Indian or Alaskan – 0
Asian/Pacific Islander – 0
Race Other – 1
Race Undeclared – 0



Operating Engineers Local 99 Joint Apprenticeship Committee

Apprentices Active – 49
New Apprentices Enrolled in 2017 – 1
Apprentices Completed in 2017 – 7
Apprentices Cancelled – 6
Male – 46
Female – 3
Age 18-27 – 18
Age 28-37 – 22
Age 38-47 – 7
Age 48-57 – 2
Age 58-67 – 0
Age Undeclared -0
White (not Hispanic) – 27
Black (not Hispanic) – 17
Hispanic – 5
American Indian or Alaskan – 0
Asian/Pacific Islander – 0
Race Other -0
Race Undeclared – 0



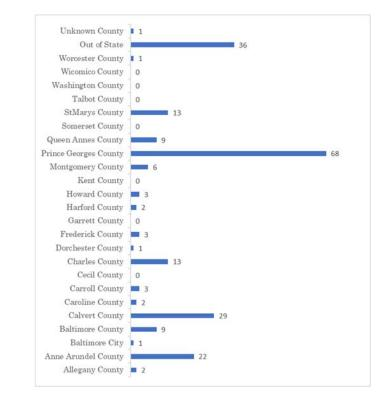
Parker Fuel Company, Inc.

Apprentices Active – 1
New Apprentices Enrolled in 2017 – 0
Apprentices Completed in 2017 – 1
Apprentices Cancelled – 0
Male – 2
Female – 0
Age 18-27 – 0
Age 28-37 – 2
Age 38-47 – 0
Age 48-57 – 0
Age 58-67 – 0
Age Undeclared – 0
White (not Hispanic) -2
Black (not Hispanic) – 0
Hispanic – 0
American Indian or Alaskan – 0
Asian/Pacific Islander – 0
Race Other -0
Race Undeclared – 0

Unknown County	0
Out of State	0
Worcester County	0
Wicomico County	0
Washington County	0
Talbot County	0
StMarys County	0
Somerset County	0
Queen Annes County	0
Prince Georges County	0
Montgomery County	0
Kent County	0
Howard County	0
Harford County	0
Garrett County	0
Frederick County	0
Dorchester County	0
Charles County	0
Cecil County	0
Carroll County	2
Caroline County	0
Calvert County	0
Baltimore County	0
Baltimore City	0
Anne Arundel County	0
Allegany County	0

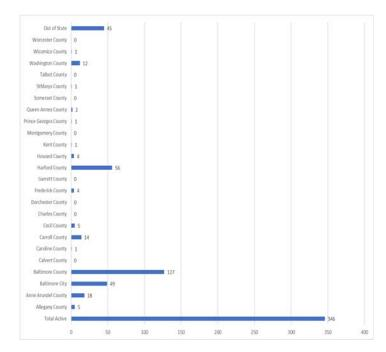
Prince George's County Fire/EMS Department

Apprentices Active – 175
New Apprentices Enrolled in 2017 – 32
Apprentices Completed in 2017 – 41
Apprentices Cancelled – 16
Male – 152
Female – 23
Age 18-27 – 77
Age 28-37 – 81
Age 38-47 – 16
Age 48-57 – 1
Age 58-67 – 0
Age Undeclared – 0
White (not Hispanic) – 107
Black (not Hispanic) – 49
Hispanic – 7
American Indian or Alaskan – 1
Asian/Pacific Islander – 9
Race Other -2
Race Undeclared – 0



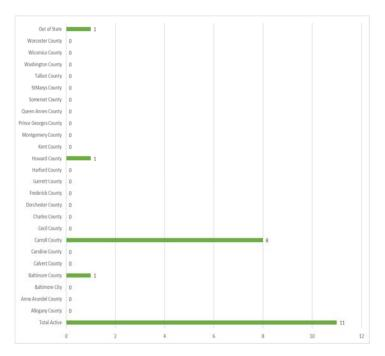
Plumbers and Steamfitters Local Union No. 486 JATC

Apprentices Active - 346 New Apprentices Enrolled in 2017 - 103 Apprentices Completed in 2017 - 43 Apprentices Cancelled - 18 Male - 341 Female – 5 Age 18-27 - 188 Age 28-37 - 126 Age 38-47 – 22 Age 48-57 - 9 Age 58-67 - 1 Age Undeclared -0White (not Hispanic) – 284 Black (not Hispanic) – 48 Hispanic - 5American Indian or Alaskan - 1 Asian/Pacific Islander - 4 Race Other -4Race Undeclared -0



Plumbing Apprenticeship Program of Carroll County Maryland

Apprentices Active - 11 New Apprentices Enrolled in 2017 - 0 Apprentices Completed in 2017 – 1 Apprentices Cancelled -0Male - 11Female-0Age 18-27 - 8 Age 28-37 – 1 Age 38-47 – 1 Age 48-57 - 1 Age 58-67 – 0 Age Undeclared -0White (not Hispanic) – 11 Black (not Hispanic) -0Hispanic - 0American Indian or Alaskan - 0 Asian/Pacific Islander – 0 Race Other -0Race Undeclared -0

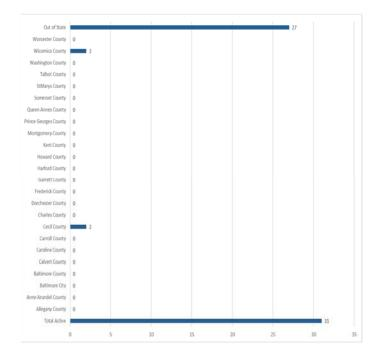


Quality Heating & Air Conditioning

Apprentices Active - 31 New Apprentices Enrolled in 2017 - 7Apprentices Completed in 2017 – 2 Apprentices Cancelled – 9 Male - 31 Female - 0Age 18-27 - 25 Age 28-37 – 4 Age 38-47 – 2 Age 48-57 - 0 Age 58-67 – 0 Age Undeclared – 0 White (not Hispanic) - 26 Black (not Hispanic) -4Hispanic - 1 American Indian or Alaskan - 0 Asian/Pacific Islander – 0 Race Other -0Race Undeclared – 0

R. Brooks Mechanical, Inc.

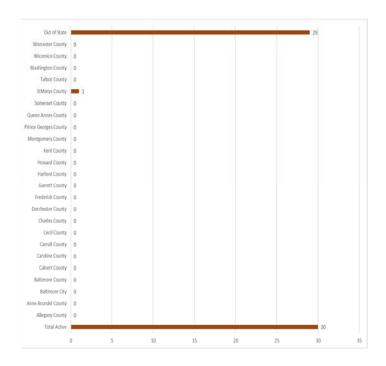
Apprentices Active - 1 New Apprentices Enrolled in 2017 - 0Apprentices Completed in 2017 – 1 Apprentices Cancelled – 0 Male - 1 Female – 0 Age 18-27 – 0 Age 28-37 – 0 Age 38-47 - 1 Age 48-57 - 0 Age 58-67 – 0 Age Undeclared - 0 White (not Hispanic) -1Black (not Hispanic) -0Hispanic - 0American Indian or Alaskan – 0 Asian/Pacific Islander - 0 Race Other -0Race Undeclared - 0



Unknown County	0
Out of State	
Worcester County	0
Wicomico County	0
Washington County	0
Talbot County	0
StMarys County	0
Somerset County	0
Queen Annes County	0
rince Georges County	0
Montgomery County	0
Kent County	0
Howard County	0
Harford County	0
Garrett County	0
Frederick County	0
Dorchester County	0
Charles County	0
Cecil County	0
Carroll County	0
Caroline County	0
Calvert County	0
Baltimore County	0
Baltimore City	0
Anne Arundel County	0
Allegany County	0

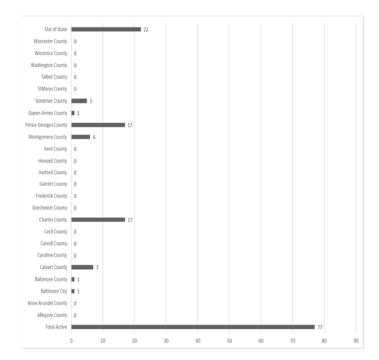
Ralph G. Degli Obizzi & Sons, Inc.

Apprentices Active – 30
New Apprentices Enrolled in 2017 – 7
Apprentices Completed in 2017 – 0
Apprentices Cancelled – 6
Male – 30
Female – 0
Age 18-27 – 18
Age 28-37 – 7
Age 38-47 – 4
Age 48-57 – 0
Age 58-67 – 1
Age Undeclared – 0
White (not Hispanic) – 19
Black (not Hispanic) – 7
Hispanic – 3
American Indian or Alaskan – 0
Asian/Pacific Islander – 1
Race Other -0
Race Undeclared – 0



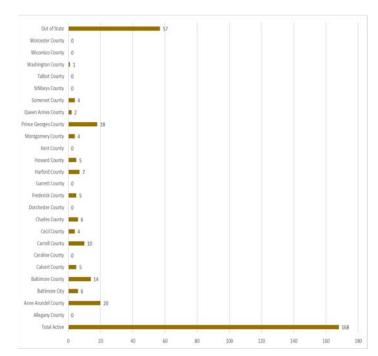
Reinforcing Ironworkers Local Union No. 201 JATC

Apprentices Active - 77 New Apprentices Enrolled in 2017 - 10 Apprentices Completed in 2017 – 2 Apprentices Cancelled – 46 Male - 77 Female – 0 Age 18-27 - 32 Age 28-37 - 36 Age 38-47 - 9 Age 48-57 - 0 Age 58-67 – 0 Age Undeclared -0White (not Hispanic) -26Black (not Hispanic) - 21 Hispanic - 27 American Indian or Alaskan – 0 Asian/Pacific Islander - 1 Race Other – 2 Race Undeclared - 0



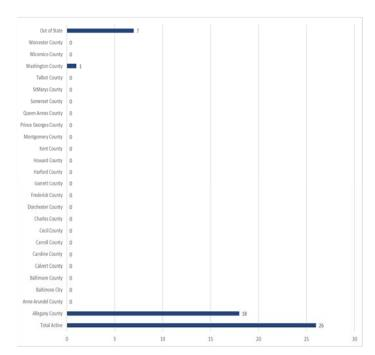
Road Sprinkler Fitters Local Union 669 JATC

Apprentices Active - 168 New Apprentices Enrolled in 2017 – 51 Apprentices Completed in 2017 – 7 Apprentices Cancelled – 19 Male - 167 Female - 1 Age 18-27 - 86 Age 28-37 - 66 Age 38-47 – 12 Age 48-57 - 4 Age 58-67 – 0 Age Undeclared -0White (not Hispanic) - 118 Black (not Hispanic) – 33 Hispanic - 13 American Indian or Alaskan - 2 Asian/Pacific Islander – 0 Race Other -2Race Undeclared – 0



Roofers, Waterproofers and Allied Workers Local No. 34 JATC

Apprentices Active - 26 New Apprentices Enrolled in 2017 -12 Apprentices Completed in 2017 - 0 Apprentices Cancelled – 0 Male - 26 Female – 0 Age 18-27 - 15 Age 28-37 - 7 Age 38-47 – 3 Age 48-57 - 1 Age 58-67 – 0 Age Undeclared - 0 White (not Hispanic) - 25 Black (not Hispanic) – 1 Hispanic – 0 American Indian or Alaskan - 0 Asian/Pacific Islander - 0 Race Other - 0 Race Undeclared – 0

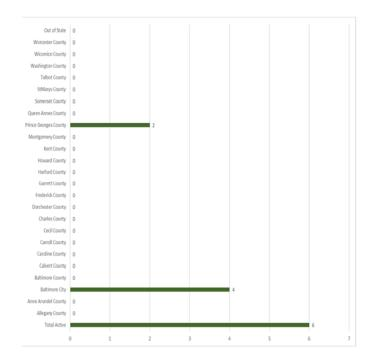


Schuster Concrete Construction

Apprentices Active – 6
New Apprentices Enrolled in 2017 – 6
Apprentices Completed in $2017 - 0$
Apprentices Cancelled – 3
Male – 5
Female – 0
Age 18-27 – 1
Age 28-37 – 4
Age 38-47 – 1
Age 48-57 – 0
Age 58-67 – 0
Age Undeclared – 0
White (not Hispanic) -0
Black (not Hispanic) – 6
Hispanic – 0
American Indian or Alaskan – 0
Asian/Pacific Islander – 0
Race Other -0
Race Undeclared – 0



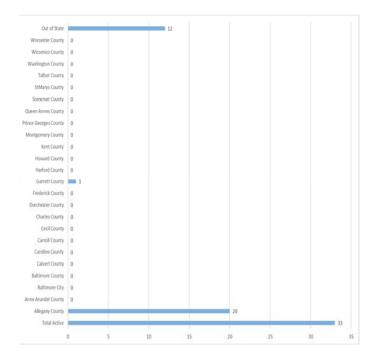
Apprentices Active – 1
New Apprentices Enrolled in $2017 - 0$
Apprentices Completed in 2017 – 0
Apprentices Cancelled – 0
Male – 1
Female – 0
Age 18-27 – 0
Age 28-37 – 0
Age 38-47 – 1
Age 48-57 – 0
Age 58-67 – 0
Age Undeclared – 0
White (not Hispanic) – 1
Black (not Hispanic) – 0
Hispanic – 0
American Indian or Alaskan – 0
Asian/Pacific Islander – 0
Race Other -0
Race Undeclared – 0



Unknown County	0
Out of State	
Worcester County	0
Wicomico County	0
Washington County	0
Talbot County	0
StMarys County	0
Somerset County	0
Queen Annes County	0
rince Georges County	0
Montgomery County	0
Kent County	0
Howard County	0
Harford County	0
Garrett County	0
Frederick County	0
Dorchester County	0
Charles County	0
Cecil County	0
Carroll County	0
Caroline County	0
Calvert County	0
Baltimore County	0
Baltimore City	0
Anne Arundel County	0
Allegany County	0

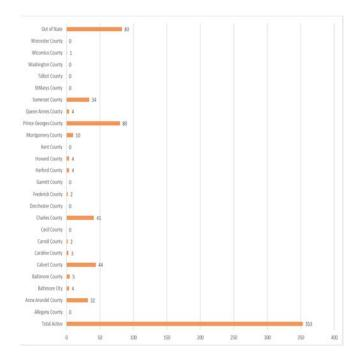
Sheet Metal Workers Local No. 100 - Cumberland Area JATC

Apprentices Active - 33 New Apprentices Enrolled in 2017 – 3 Apprentices Completed in 2017 – 2 Apprentices Cancelled – 3 Male - 33Female - 0Age 18-27 - 14 Age 28-37 - 11 Age 38-47 – 6 Age 48-57 - 2 Age 58-67 – 0 Age Undeclared -0White (not Hispanic) -32Black (not Hispanic) – 1 Hispanic - 0American Indian or Alaskan - 0 Asian/Pacific Islander – 0 Race Other -0Race Undeclared – 0



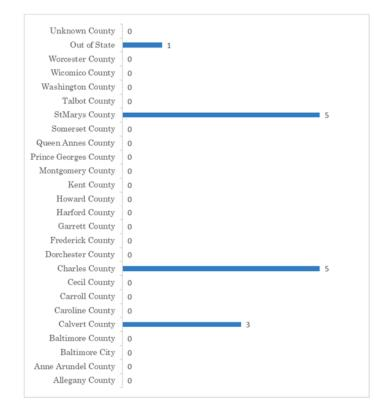
Sheet Metal Workers Local 100 - Washington, DC

Apprentices Active - 353 New Apprentices Enrolled in 2017 - 106 Apprentices Completed in 2017 – 20 Apprentices Cancelled – 41 Male - 349 Female – 4 Age 18-27 - 155 Age 28-37 - 140 Age 38-47 - 44 Age 48-57 - 14 Age 58-67 – 0 Age Undeclared - 0 White (not Hispanic) - 186 Black (not Hispanic) - 129 Hispanic - 27 American Indian or Alaskan - 1 Asian/Pacific Islander - 5 Race Other - 5 Race Undeclared – 0



Southern Maryland Electric, Inc. JAC

Apprentices Active – 14
New Apprentices Enrolled in 2017 – 0
Apprentices Completed in 2017 – 0
Apprentices Cancelled – 0
Male – 14
Female – 0
Age 18-27 – 5
Age 28-37 – 5
Age 38-47 – 4
Age 48-57 – 0
Age 58-67 – 0
Age Undeclared – 0
White (not Hispanic) – 14
Black (not Hispanic) – 0
Hispanic – 0
American Indian or Alaskan – 0
Asian/Pacific Islander – 0
Race Other -0
Race Undeclared – 0



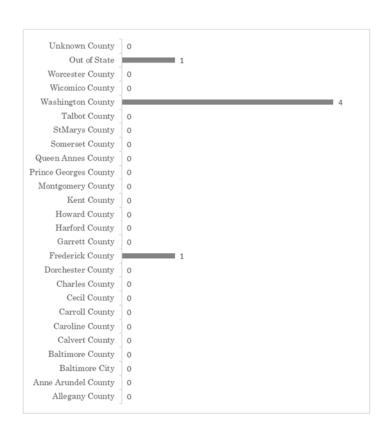
Specialty Construction Management

Apprentices Active – 1		
New Apprentices Enrolled in $2017 - 0$	Unknown County	0
Apprentices Completed in $2017 - 0$	Out of State	
Apprentices Cancelled – 0	Worcester County	0
	Wicomico County	0
Male – 1	Washington County	0
Female – 0	Talbot County	0
Age 18-27 – 0	StMarys County	0
Age 28-37 – 0	Somerset County	0
Age 38-47 – 0	Queen Annes County	0
Age 48-57 – 1	Prince Georges County	0
6	Montgomery County	0
Age 58-67 – 0	Kent County	0
Age Undeclared – 0	Howard County	0
White (not Hispanic) -0	Harford County	0
Black (not Hispanic) – 0	Garrett County	0
Hispanic -0	Frederick County	0
American Indian or Alaskan – 0	Dorchester County	0
Asjan/Pacific Islander – 1	Charles County	0
	Cecil County	0
Race Other -0	Carroll County	0
Race Undeclared – 0	Caroline County	0
	Calvert County	0
	Baltimore County	0
	Baltimore City	0

Unknown County	0
Out of State	1
Worcester County	0
Wicomico County	0
Washington County	0
Talbot County	0
StMarys County	0
Somerset County	0
Queen Annes County	0
Prince Georges County	0
Montgomery County	0
Kent County	0
Howard County	0
Harford County	0
Garrett County	0
Frederick County	0
Dorchester County	0
Charles County	0
Cecil County	0
Carroll County	0
Caroline County	0
Calvert County	0
Baltimore County	0
Baltimore City	0
Anne Arundel County	0
Allegany County	0


Spectrum Fire Protection, Inc.

Apprentices Active - 6 New Apprentices Enrolled in 2017 - 0Apprentices Completed in 2017 – 0 Apprentices Cancelled – 0 Male – 6 Female-0Age 18-27 - 3 Age 28-37 – 2 Age 38-47 – 1 Age 48-57 - 0 Age 58-67 – 0 Age Undeclared -0White (not Hispanic) - 6Black (not Hispanic) -0Hispanic - 0American Indian or Alaskan - 0 Asian/Pacific Islander - 0 Race Other -0Race Undeclared - 0



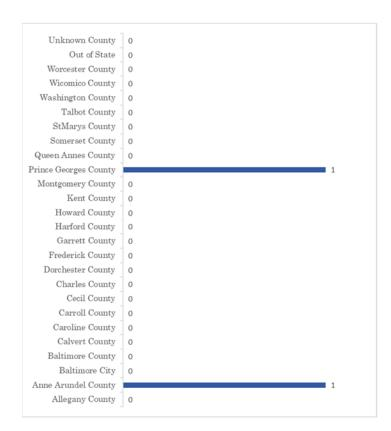
Steamfitters Local No. 602 JATC

Apprentices Active - 869 New Apprentices Enrolled in 2017 – 178 Apprentices Completed in 2017 – 118 Apprentices Cancelled - 44 Male - 855 Female - 14 Age 18-27 - 480 Age 28-37 - 320 Age 38-47 - 55 Age 48-57 - 11 Age 58-67 – 1 Age Undeclared -0White (not Hispanic) - 641 Black (not Hispanic) - 151 Hispanic – 58 American Indian or Alaskan - 3 Asian/Pacific Islander - 11 Race Other – 4 Race Undeclared - 1



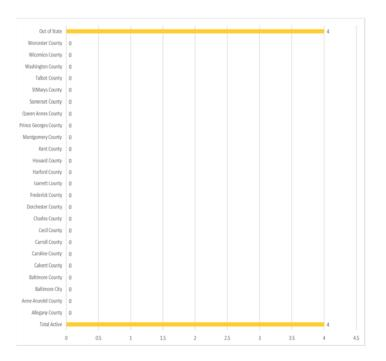
Strickland Fire Protection, Inc.

Apprentices Active – 2
New Apprentices Enrolled in $2017 - 0$
Apprentices Completed in 2017 – 1
Apprentices Cancelled – 0
Male – 2
Female – 0
Age 18-27 – 2
Age 28-37 – 0
Age 38-47 – 0
Age 48-57 – 0
Age 58-67 – 0
Age Undeclared – 0
White (not Hispanic) -2
Black (not Hispanic) – 0
Hispanic – 0
American Indian or Alaskan – 0
Asian/Pacific Islander – 0
Race Other -0
Race Undeclared – 0



Swam Electric Company, Inc.

Apprentices Active – 4
New Apprentices Enrolled in 2017 – 1
Apprentices Completed in $2017 - 2$
Apprentices Cancelled – 0
Male – 4
Female – 0
Age 18-27 – 4
Age 28-37 – 0
Age 38-47 – 0
Age 48-57 – 0
Age 58-67 – 0
Age Undeclared – 0
White (not Hispanic) – 4
Black (not Hispanic) – 0
Hispanic – 0
American Indian or Alaskan – 0
Asian/Pacific Islander – 0
Race Other -0
Race Undeclared – 0



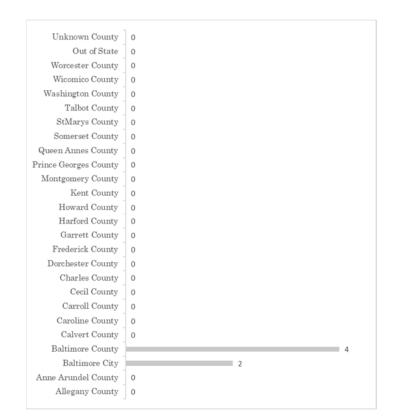
Tate Engineering Systems, Inc.

Apprentices Active – 1
New Apprentices Enrolled in 2017 – 1
Apprentices Completed in 2017 – 0
Apprentices Cancelled – 0
Male – 0
Female – 0
Age 18-27 – 0
Age 28-37 – 0
Age 38-47 – 0
Age 48-57 – 0
Age 58-67 – 0
Age Undeclared – 0
White (not Hispanic) – 1
Black (not Hispanic) – 0
Hispanic -
American Indian or Alaskan – 0
Asian/Pacific Islander – 0
Race Other -0
Race Undeclared – 0

The Johns Hopkins Hospital

Apprentices Active – 6 New Apprentices Enrolled in 2017 - 0Apprentices Completed in 2017 - 2Apprentices Cancelled -0Male – 6 Female – 0 Age 18-27 - 1 Age 28-37 – 3 Age 38-47 – 2 Age 48-57 – 0 Age 58-67 – 0 Age Undeclared -0White (not Hispanic) -1Black (not Hispanic) – 5 Hispanic - 0 American Indian or Alaskan – 0 Asian/Pacific Islander – 0 Race Other -0Race Undeclared -0

Unknown County	0
Out of State	1
Worcester County	0
Wicomico County	0
Washington County	0
Talbot County	0
StMarys County	0
Somerset County	0
Queen Annes County	0
Prince Georges County	0
Montgomery County	0
Kent County	0
Howard County	0
Harford County	0
Garrett County	0
Frederick County	0
Dorchester County	0
Charles County	0
Cecil County	0
Carroll County	0
Caroline County	0
Calvert County	0
Baltimore County	0
Baltimore City	0
Anne Arundel County	0
Allegany County	0



TranZed Apprenticeship Services, LLC

Apprentices Active – 12
New Apprentices Enrolled in 2017 – 12
Apprentices Completed in 2017 – 1
Apprentices Cancelled – 0
Male – 13
Female – 0
Age 18-27 – 4
Age 28-37 – 2
Age 38-47 – 4
Age 48-57 – 3
Age 58-67 – 0
Age Undeclared – 0
White (not Hispanic) – 4
Black (not Hispanic) – 5
Hispanic – 0
American Indian or Alaskan – 0
Asian/Pacific Islander – 2
Race Other -2
Race Undeclared – 0



Apprentices Active – 1
New Apprentices Enrolled in 2017 – 0
Apprentices Completed in 2017 – 0
Apprentices Cancelled – 0
Male – 1
Female – 0
Age 18-27 – 1
Age 28-37 – 0
Age 38-47 – 0
Age 48-57 – 0
Age 58-67 – 0
Age Undeclared – 0
White (not Hispanic) – 1
Black (not Hispanic) – 0
Hispanic – 0
American Indian or Alaskan – 0
Asian/Pacific Islander – 0
Race Other -0
Race Undeclared – 0

Unknown County	0			
Out of State	0			
Worcester County	0			
Wicomico County	0			
Washington County	0			
Talbot County	0			
StMarys County	0			
Somerset County	0			
Queen Annes County	0			
Prince Georges County	0			
Montgomery County	0			
Kent County	0			
Howard County	0			
Harford County	0			
Garrett County	0			
Frederick County	0			
Dorchester County	0			
Charles County	0			
Cecil County	0			
Carroll County	0			
Caroline County	0			
Calvert County	0			
Baltimore County				7
Baltimore City			4	
Anne Arundel County	-	2		
Allegany County	0			

Unknown County	0
Out of State	0
Worcester County	0
Wicomico County	0
Washington County	0
Talbot County	0
StMarys County	0
Somerset County	0
Queen Annes County	0
Prince Georges County	0
Montgomery County	0
Kent County	0
Howard County	0
Harford County	0
Garrett County	0
Frederick County	0
Dorchester County	0
Charles County	0
Cecil County	0
Carroll County	0
Caroline County	0
Calvert County	0
Baltimore County	
Baltimore City	0
Anne Arundel County	0
Allegany County	0

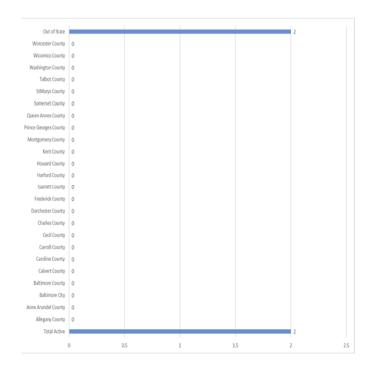
University of Maryland Medical System

New Apprentices Enrolled in $2017 - 0$ Apprentices Completed in $2017 - 0$ Apprentices Cancelled $- 0$ Male $- 1$ Female $- 0$ Age $18-27 - 0$ Age $28-37 - 1$ Age $38-47 - 0$ Age $38-47 - 0$ Age $48-57 - 0$ Age $58-67 - 0$ Age Undeclared $- 0$ White (not Hispanic) $- 1$ Black (not Hispanic) $- 0$ Hispanic $- 0$ American Indian or Alaskan $- 0$ Asian/Pacific Islander $- 0$
Apprentices Cancelled -0 Male -1 Female -0 Age 18-27 -0 Age 28-37 -1 Age 38-47 -0 Age 48-57 -0 Age 58-67 -0 Age Undeclared -0 White (not Hispanic) -1 Black (not Hispanic) -0 Hispanic -0 American Indian or Alaskan -0
$\begin{array}{r} \text{Male} - 1\\ \hline \text{Female} - 0\\ \hline \text{Age } 18\text{-}27 - 0\\ \hline \text{Age } 28\text{-}37 - 1\\ \hline \text{Age } 38\text{-}47 - 0\\ \hline \text{Age } 38\text{-}47 - 0\\ \hline \text{Age } 48\text{-}57 - 0\\ \hline \text{Age } 58\text{-}67 - 0\\ \hline \text{Age Undeclared} - 0\\ \hline \text{White (not Hispanic)} - 1\\ \hline \text{Black (not Hispanic)} - 0\\ \hline \text{Hispanic} - 0\\ \hline \text{American Indian or Alaskan} - 0\\ \end{array}$
Female = 0 $Age 18-27 = 0$ $Age 28-37 = 1$ $Age 38-47 = 0$ $Age 48-57 = 0$ $Age 48-57 = 0$ $Age 58-67 = 0$ $Age Undeclared = 0$ $White (not Hispanic) = 1$ $Black (not Hispanic) = 0$ $Hispanic = 0$ $American Indian or Alaskan = 0$
Age $18-27 - 0$ Age $28-37 - 1$ Age $38-47 - 0$ Age $48-57 - 0$ Age $58-67 - 0$ Age Undeclared -0 White (not Hispanic) -1 Black (not Hispanic) -0 Hispanic -0 American Indian or Alaskan -0
Age $28-37 - 1$ Age $38-47 - 0$ Age $48-57 - 0$ Age $58-67 - 0$ Age Undeclared $- 0$ White (not Hispanic) $- 1$ Black (not Hispanic) $- 0$ Hispanic $- 0$ American Indian or Alaskan $- 0$
Age $38-47 - 0$ Age $48-57 - 0$ Age $58-67 - 0$ Age Undeclared $- 0$ White (not Hispanic) $- 1$ Black (not Hispanic) $- 0$ Hispanic $- 0$ American Indian or Alaskan $- 0$
Age $48-57 - 0$ Age $58-67 - 0$ Age Undeclared $- 0$ White (not Hispanic) $- 1$ Black (not Hispanic) $- 0$ Hispanic $- 0$ American Indian or Alaskan $- 0$
Age 58-67 – 0 Age Undeclared – 0 White (not Hispanic) – 1 Black (not Hispanic) – 0 Hispanic – 0 American Indian or Alaskan – 0
Age Undeclared – 0 White (not Hispanic) – 1 Black (not Hispanic) – 0 Hispanic – 0 American Indian or Alaskan – 0
White (not Hispanic) – 1 Black (not Hispanic) – 0 Hispanic – 0 American Indian or Alaskan – 0
Black (not Hispanic) – 0 Hispanic – 0 American Indian or Alaskan – 0
Hispanic – 0 American Indian or Alaskan – 0
American Indian or Alaskan – 0
Asian/Pacific Islander – 0
Race Other -0
Race Undeclared – 0

Velocity HVAC, LLC

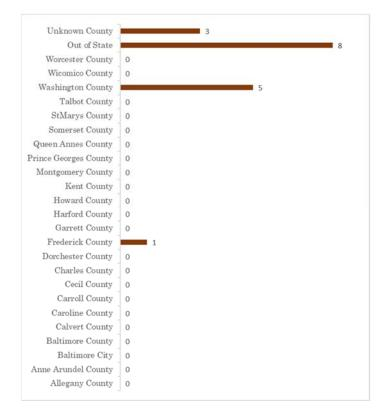
Apprentices Active -2				
New Apprentices Enrolled in $2017 - 0$				
Apprentices Completed in $2017 - 0$				
Apprentices Cancelled – 1				
Male – 2				
Female – 0				
Age 18-27 – 1				
Age 28-37 – 0				
Age 38-47 – 1				
Age 48-57 – 0				
Age 58-67 – 0				
Age Undeclared – 0				
White (not Hispanic) -2				
Black (not Hispanic) – 0				
Hispanic – 0				
American Indian or Alaskan – 0				
Asian/Pacific Islander – 0				
Race Other -0				
Race Undeclared – 0				

Unknown County	0
Out of State	0
Worcester County	0
Wicomico County	0
Washington County	0
Talbot County	0
StMarys County	0
Somerset County	0
Queen Annes County	0
Prince Georges County	0
Montgomery County	0
Kent County	0
Howard County	0
Harford County	0
Garrett County	0
Frederick County	0
Dorchester County	
· · ·	0
Charles County	0
Cecil County	0
Carroll County	0
Caroline County	0
Calvert County	0
Baltimore County	0
Baltimore City	1
Anne Arundel County	0
Allegany County	0



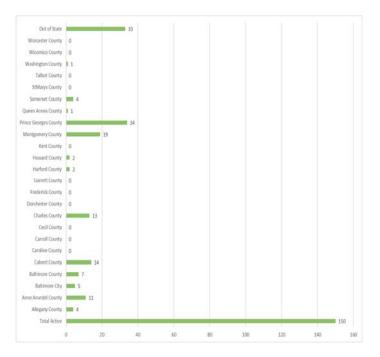
Volvo Group Trucks Operation

Apprentices Active – 16				
New Apprentices Enrolled in 2017 – 0				
Apprentices Completed in 2017 – 0				
Apprentices Cancelled – 0				
Male - 15				
Female – 1				
Age 18-27 – 0				
Age 28-37 – 6				
Age 38-47 – 9				
Age 48-57 – 1				
Age 58-67 – 0				
Age Undeclared – 0				
White (not Hispanic) – 15				
Black (not Hispanic) – 1				
Hispanic – 1				
American Indian or Alaskan – 0				
Asian/Pacific Islander – 0				
Race Other -0				
Race Undeclared – 0				



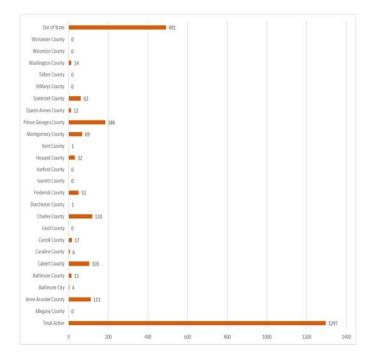
Washington, D.C. Asbestos Workers JAC Local No. 24

Apprentices Active – 150					
New Apprentices Enrolled in 2017 - 43					
Apprentices Completed in 2017 – 3					
Apprentices Cancelled – 54					
Male – 143					
Female – 7					
Age 18-27 – 67					
Age 28-37 – 44					
Age 38-47 – 26					
Age 48-57 – 8					
Age 58-67 – 5					
Age Undeclared – 0					
White (not Hispanic) – 48					
Black (not Hispanic) – 47					
Hispanic – 50					
American Indian or Alaskan – 1					
Asian/Pacific Islander – 0					
Race Other – 4					
Race Undeclared – 0					



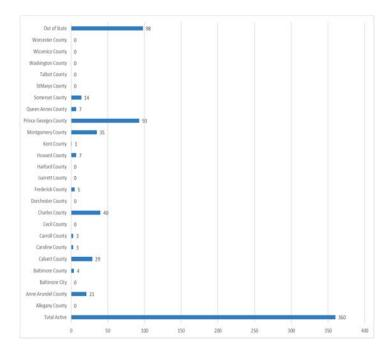
Washington, D.C. Electricians JATC Local Union No. 26

Apprentices Active – 1,297 New Apprentices Enrolled in 2017 - 316 Apprentices Completed in 2017 – 199 Apprentices Cancelled – 105 Male - 1,244 Female - 53 Age 18-27 - 652 Age 28-37 - 521 Age 38-47 - 101 Age 48-57 - 18 Age 58-67 – 5 Age Undeclared -0White (not Hispanic) - 828 Black (not Hispanic) - 290 Hispanic - 123 American Indian or Alaskan - 9 Asian/Pacific Islander - 29 Race Other - 17 Race Undeclared - 1



Washington, D.C. Joint Plumbing Apprenticeship Committee

Apprentices Active - 360 New Apprentices Enrolled in 2017 - 100 Apprentices Completed in 2017 – 26 Apprentices Cancelled – 33 Male - 349 Female - 11 Age 18-27 - 168 Age 28-37 - 138 Age 38-47 - 38 Age 48-57 - 15 Age 58-67 – 1 Age Undeclared -0White (not Hispanic) -152Black (not Hispanic) - 162 Hispanic - 31 American Indian or Alaskan – 5 Asian/Pacific Islander - 0 Race Other - 5 Race Undeclared - 5

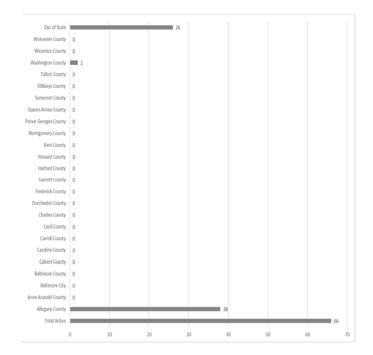


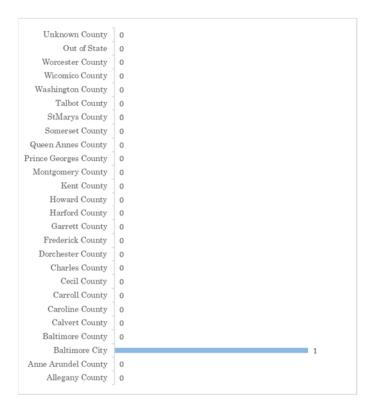
Western Maryland JATC for the Electrical Industry

Apprentices Active - 66 New Apprentices Enrolled in 2017 – 22 Apprentices Completed in 2017 – 5 Apprentices Cancelled -0Male - 63 Female – 3 Age 18-27 - 41 Age 28-37 - 14 Age 38-47 – 7 Age 48-57 - 4 Age 58-67 – 0 Age Undeclared -0White (not Hispanic) - 62 Black (not Hispanic) -2Hispanic - 1 American Indian or Alaskan - 1 Asian/Pacific Islander -0Race Other -0Race Undeclared - 0



Apprentices Active – 1				
New Apprentices Enrolled in $2017 - 0$				
Apprentices Completed in $2017 - 0$				
Apprentices Cancelled – 0				
Male – 1				
Female – 0				
Age 18-27 – 0				
Age 28-37 – 1				
Age 38-47 – 0				
Age 48-57 – 0				
Age 58-67 – 0				
Age Undeclared – 0				
White (not Hispanic) -0				
Black (not Hispanic) – 1				
Hispanic – 0				
American Indian or Alaskan – 0				
Asian/Pacific Islander – 0				
Race Other -0				
Race Undeclared – 0				





For questions about this report, please contact: MICHAEL HARRISON Policy Director Maryland Department of Labor, Licensing and Regulation 500 N. Calvert Street, 4th Floor Baltimore, MD 21202 (410) 230-6008 michael.harrison@maryland.gov